Business & Professional Regulation





BCIS Home | Log In | User Registration | Hot Topics | Submit Surcharge | Stats & Facts | Publications | Contact Us | BCIS Site Map | Links |





<u>Product Approval Menu > Product or Application Search > Application List > Application Detail</u>

▶ OFFICE OF THE SECRETARY FL # FL26942-R5
Application Type Revision
Code Version 2023
Application Status Approved

Comments Archived

Product Manufacturer Mr-Glass Doors & Windows Manufacturing, LLC

Address/Phone/Email 8051 NW 79th Place Medley, FL 33166

(305) 470-8284 ulises@mrglasswindows.com

Authorized Signature Ulises Senaris

ulises@mrglasswindows.com

Technical Representative Augusto Arias
Address/Phone/Email 8120 NW 84th St
Medley, FL 33166

Medley, FL 33166 (305) 470-8284

aarias@mrglasswindows.com

Quality Assurance Representative

Address/Phone/Email

Category Exterior Doors

Subcategory Swinging Exterior Door Assemblies

Compliance Method Evaluation Report from a Florida Registered Architect or a Licensed Florida

Professional Engineer

Evaluation Report - Hardcopy Received

Florida Engineer or Architect Name who developed

the Evaluation Report

Florida License

Quality Assurance Entity

Quality Assurance Contract Expiration Date

Validated By

Jalal Farooq

PE-81223

Keystone Certifications, Inc.

08/27/2025 Abel Carrasco, PE

☑ Validation Checklist - Hardcopy Received

Certificate of Independence <u>FL26942_R5_COI_SS - Certificate of Independence 2023.pdf</u>

 Standard
 Year

 ASTM E1886
 2013

 ASTM E1996
 2014

 TAS-201
 1994

 TAS-202
 1994

TAS-203

Equivalence of Product Standards Certified By 1994

Sections from the Code

Product Approval Method 1 Option D

Date Submitted08/15/2023Date Validated08/17/2023Date Pending FBC Approval08/19/2023Date Approved10/17/2023

Summary of Products

FL #	Model, Number or Name	Description			
26942.1	Series 3000 Aluminum Outswing Entrance Door	Large missile impact resistant aluminum outswing entrance door.			
Limits of Use Approved for use in Approved for use ou Impact Resistant: Yo Design Pressure: +8 Other: See drawing 1 and installation details	itside HVHZ: Yes es 0/-80 8-36F for span vs load combinations	Installation Instructions FL26942 R5 II SS - MG 3000 Alum OS Door (LMI) - DWG 18-36F 2023.pdf Verified By: Jalal Farooq PE # 81223 Created by Independent Third Party: Yes Evaluation Reports FL26942 R5 AE SS - MG 3000 Alum OS Door (LMI) - PAE 2023.pdf Created by Independent Third Party: Yes			
26942.2	Series MG3500 Residential Outswing Entry Door	Large missile impact resistant aluminum outswing entrance door			
Limits of Use Approved for use in HVHZ: Yes Approved for use outside HVHZ: Yes Impact Resistant: Yes Design Pressure: +80/-80 Other: See drawing 23-29F for span vs load combinations and installation details		Installation Instructions FL26942 R5 II SS - MG 3500 Resd Entry Door (LMI) - D 23-29F 2023.pdf Verified By: Jalal Farooq PE # 81223 Created by Independent Third Party: Yes Evaluation Reports FL26942 R5 AE SS - MG 3500 Resd Entry Door (LMI) - F 2023.pdf Created by Independent Third Party: Yes			





Contact Us :: 2601 Blair Stone Road, Tallahassee FL 32399 Phone: 850-487-1824

 $The State of Florida is an AA/EEO employer. \underline{Copyright\ 2007-2013\ State\ of\ Florida}. :: \underline{Privacy\ Statement}:: \underline{Accessibility\ Statement}:: \underline{Refund\ Statement}$

Under Florida law, email addresses are public records. If you do not want your e-mail address released in response to a public-records request, do not send electronic mail to this entity. Instead, contact the office by phone or by traditional mail. If you have any questions, please contact 850.487.1395. *Pursuant to Section 455.275(1), Florida Statutes, effective October 1, 2012, licensees licensed under Chapter 455, F.S. must provide the Department with an email address if they have one. The emails provided may be used for official communication with the licensee. However email addresses are public record. If you do not wish to supply a personal address, please provide the Department with an email address which can be made available to the public. To determine if you are a licensee under Chapter 455, F.S., please click https://example.com/hem2.

Product Approval Accepts:







AL-FAROOQ CORPORATION

CONSULTING ENGINEERS & PRODUCT DEVELOPMENT

January 23, 2023

Product Approval Administrator
Building Codes & Standards Section
Department of Business & Professional Regulations
1940 North Monroe Street, Suite 90
Tallahassee, FL 32399-2100

To whom it may concern,

As the design engineer retained to prepare the product approval(s) associated with this letter as shown below on this same web page, I do hereby declare that I do not have and will not have any financial interest in any company manufacturing or distributing the referenced product(s), nor do I have or will have any financial interest with any other entity involved in the approval process of the referenced product(s).

No. 81223

Sincerely,

Jalal Farooq, P.E. CFO

Sealed: 1/23/2023



AL-FAROOQ CORPORATION

CONSULTING ENGINEERS & PRODUCT DEVELOPMENT

PRODUCT APPROVAL EVALUATION RULE CHAPTER #61G20-3 • METHOD 1 OPTION D

FL 26942

Date: 07/24/2023

Detailed Product Description:

Manufacturer: MR-GLASS DOORS & WINDOWS MANUFACTURING, LLC.

Manufacturer Address: 8051 NW 79th PLACE, MEDLEY, FL 33166

Model Name: SERIES 3000 ALUMINUM OUTSWING ENTRANCE DOOR

Maximum Load: +80 PSF, -80 PSF (Large Missile Impact)

Installation Drawings # 18-36F

This product complies with the High Velocity Hurricane Zone (HVHZ) testing requirements.

For maximum sizes, combination of span vs loads and anchor type refer to installation drawings.

Comparative analysis used X Yes No

Mandatory Tests (Tested in accordance with AAMA 101/I.S.2/NAFS/TAS-202)

Test	Description	Test Location	Test Report Date	Test Report #	Test Sealed By
			2/13/2018	HETI-18-6004	Rafael E. Droz-Seda, P.E.
			2/13/2018 HETI-18-6011		Raidel E. Di 02-3eua, F.E.
ASTM E283	Air Infiltration	Hurricane Engineering	10/29/2021	HETI-21-7089	Ram N. Tewari, P.E.
ASTIVI LZ65	Leakage	& Testing, Inc	3/13/2023	HETI-23-8014	
			3/13/2023	HETI-23-8016	
			5/26/2023	HETI-23-8024	
			2/13/2018	HETI-18-6002	
		Hurricane Engineering - & Testing, Inc	2/13/2018	HETI-18-6004	Rafael E. Droz-Seda, P.E.
ASTM E331 OR	Water Penetration		2/13/2018	HETI-18-6011	
ASTM 547 & TAS			10/29/2021	HETI-21-7089	Ram N. Tewari, P.E.
202			3/13/2023	HETI-23-8014	
			3/13/2023	HETI-23-8016	
			5/26/2023	HETI-23-8024	
			2/13/2018	HETI-18-6001	
			2/13/2018	HETI-18-6002	Rafael E. Droz-Seda, P.E.
			2/13/2018	HETI-18-6004	Natural E. Dioz Scaa, i .E.
ASTM E330	Uniform Static Air	Hurricane Engineering	2/13/2018	HETI-18-6011	
& TAS 202	Press.	& Testing, Inc	10/29/2021	HETI-21-7089	Ram N. Tewari, P.E.
3. 17.5 202	F1633.	Δ 103tmg, me	10/19/2021	HETI-21-7086	
			3/13/2023	HETI-23-8014	
			3/13/2023	HETI-23-8016	
			5/26/2023	HETI-23-8024	

ASTM 1304	Forced Entry Test	Hurricane Engineering & Testing, Inc	2/13/2018 2/13/2018 2/13/2018 2/13/2018 10/29/2021 10/19/2021 3/13/2023 3/13/2023 5/26/2023	HETI-18-6001 HETI-18-6002 HETI-18-6004 HETI-18-6011 HETI-21-7089 HETI-21-7086 HETI-23-8014 HETI-23-8016 HETI-23-8024	Rafael E. Droz-Seda, P.E. Ram N. Tewari, P.E.
-----------	----------------------	---	---	--	--

Supplemental Tests (Tested in accordance with TAS-201 and TAS-203)

Test	Description	Test Location	Test Report Date	Test Report#	Test Sealed By
			2/13/2018	HETI-18-6003	
			2/13/2018	HETI-18-6005	Rafael E. Droz-Seda, P.E.
FBC 1626.2			2/13/2018	HETI-18-6012	
(TAS 201 & 203)	Large Missile	Hurricane Engineering	10/29/2021	HETI-21-7089	Ram N. Tewari, P.E.
ASTM E1886 &	Impact & Cyclic	& Testing, Inc	10/19/2021	HETI-21-7086	Naiii N. Tewaii, F.L.
E1996			3/13/2023	HETI-23-8014	
			3/13/2023	HETI-23-8016	
			5/26/2023	HETI-23-8024	

Under the limitations of the attached installation drawings, to the best of my knowledge and ability, the above product conforms to the requirements of the 2023 Florida Building Code.

Evaluation Report Engineer:

Sealed: 7/27/2023

Jalal Farooq PE # 81223 Al-Farooq Corporation EB # 3538

3/16" HEAT STREN'D. GLASS -3/16" HEAT STREN'D. GLASS -3/16" HEAT STREN'D. GLASS .075" Interlayer .090" Interlayer .090" Interlayer Saflex Storm Trosifol PVB SentryGlas Saflex & Saflex HP Composite By 'kuraray America, Inc.' By 'Kuraray America, Inc.' With PET Core By 'Eastman Chemical Co.' -3/16" HEAT STREN'D. GLASS -3/16" HEAT STREN'D. GLASS -3/16" HEAT STREN'D. GLASS BITE BITE (20) (20) (20) SILICONE SILICONE SILICONE DOWSIL 795 DOWSIL 795 DOWSIL 795 EXTERIOR GLASS TYPE 'A' GLASS TYPE 'B' GLASS TYPE 'C'

THESE DOORS ARE RATED FOR LARGE & SMALL MISSILE IMPACT. SHUTTERS ARE NOT REQUIRED

SERIES 3000

ALUMINUM OUTSWING ENTRANCE DOOR

SINGLE (X) AND DOUBLE (XX) LEAF DOORS SEE SHEET 2. STAND ALONE SINGLE SIDELITE SEE SHEET 3.

SINGLE AND DOUBLE LEAF DOORS WITH SIDELITES COMBINATIONS SEE SHEET 4.

LOWER VALUES FROM DOOR CAPACITY, SIDELITE CAPACITY OR MULLION CAPACITY WILL APPLY TO ENTIRE SYSTEM.

DOORS APPROVED FOR INSTALLATION WHERE WATER INFILTRATION RESISTANCE IS REQUIRED.

THIS PRODUCT HAS BEEN DESIGNED AND TESTED TO COMPLY WITH THE REQUIREMENTS OF THE 2020 (7TH EDITION)/2023 (8TH EDITION) FLORIDA BUILDING CODE INCLUDING HIGH VELOCITY HURRICANE ZONE (HVHZ).

1BY OR 2BY WOOD BUCKS & BUCK FASTENERS BY OTHERS, MUST BE DESIGNED AND INSTALLED ADEQUATELY TO TRANSFER APPLIED PRODUCT LOADS TO THE BUILDING STRUCTURE.

ANCHORS SHALL BE CORROSION RESISTANT, SPACED AS SHOWN ON DETAILS AND INSTALLED PER MANUF'S INSTRUCTIONS. SPECIFIED EMBEDMENT TO BASE MATERIAL SHALL BE BEYOND WALL DRESSING OR STUCCO.

A LOAD DURATION INCREASE IS USED IN DESIGN OF ANCHORS INTO WOOD ONLY.

ALL SHIMS TO BE HIGH IMPACT, NON-METALLIC AND NON-COMPRESSIBLE.

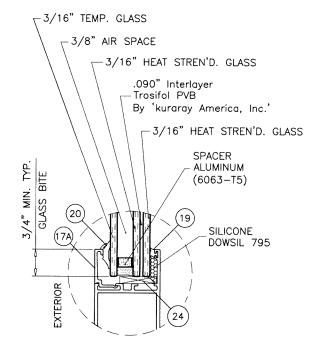
MATERIALS INCLUDING BUT NOT LIMITED TO STEEL/METAL SCREWS, THAT COME INTO CONTACT WITH OTHER DISSIMILAR MATERIALS SHALL MEET THE REQUIREMENTS OF THE 2020/2023 FLORIDA BLDG. CODE & ADOPTED STANDARDS.

THIS PRODUCT APPROVAL IS GENERIC AND DOES NOT PROVIDE INFORMATION FOR A SITE SPECIFIC PROJECT, i.e. LIFE SAFETY OF THIS PRODUCT, ADEQUACY OF STRUCTURE RECEIVING THIS PRODUCT AND SEALING AROUND OPENING FOR WATER INFILTRATION RESISTANCE ETC.

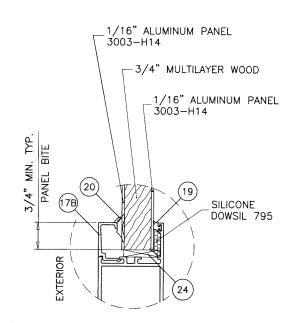
CONDITIONS NOT SHOWN IN THIS DRAWING ARE TO BE ANALYZED SEPARATELY. AND TO BE REVIEWED BY BUILDING OFFICIAL.

DESIGN LOADS SHOWN ARE BASED ON 'ALLOWABLE STRESS DESIGN (ASD)'

MANUFACTURER'S LABEL SHALL BE LOCATED ON A READILY VISIBLE LOCATION IN ACCORDANCE WITH SECTION 1709.9.3 OF FLORIDA BUILDING CODE. LABELING TO COMPLY WITH SECTION 1709.9.2.



GLASS TYPE 'Ai'



7/8" OVERALL GLUED CLADDED PANEL


EXTERIOR AND INTERIOR ALUMINUM CLADDING GLUED TO CENTER CORE WITH MRG-A-30-013

CONTRACTOR TO BE RESPONSIBLE FOR THE SELECTION, PURCHASE AND INSTALLATION OF THIS PRODUCT BASED ON THIS PRODUCT EVALUATION PROVIDED HE/SHE DOES NOT DEVIATE FROM THE CONDITIONS DETAILED ON THIS DOCUMENT.

B-THIS PRODUCT EVALUATION DOCUMENT WILL BE CONSIDERED INVALID IF ALTERED BY ANY MEANS.

- SITE SPECIFIC PROJECTS SHALL BE PREPARED BY A FLORIDA REGISTERED ENGINEER OR ARCHITECT WHICH WILL BECOME THE ENGINEER OF RECORD (E.O.R.) FOR THE PROJECT AND WHO WILL BE RESPONSIBLE FOR THE PROPER USE OF THE P.E.D. ENGINEER OF RECORD, ACTING AS A DELEGATED ENGINEER TO THE P.E.D. ENGINEER SHALL SUBMIT TO THIS LATTER THE SITE SPECIFIC DRAWINGS FOR REVIEW.

- THIS P.E.D. SHALL BEAR THE DATE AND ORIGINAL SEAL AND SIGNATURE OF THE PROFESSIONAL ENGINEER OF RECORD THAT PREPARED IT.



by description
UPDATED TO 2020 F
NEW TESTS ADDED
GENERAL REVISION
UPDATED TO 2023 F revisions:
no date
A 07.22.20
B 11.24.21
C 06.15.23
D 07.21.23 8 .: اک څ

O

CORPORATION

(L.M.I.) SH

OUTSWING

ALUMINUM

3000

MANUFACTURING, DOOR

MR-GLASS DOORS & WINDOWS M 8051 N.W. 79th Place Medley, FL. 33166 Tel. (305) 764-3963 Fax.

(C.A.N. 3538) FAX. (305) 262-6978

 AL-FAROOQ CORPORATIC

 ENGINEERS & PRODUCT DEVELOPMENT

 9360 SUNSET DRIVE, SUITE 220

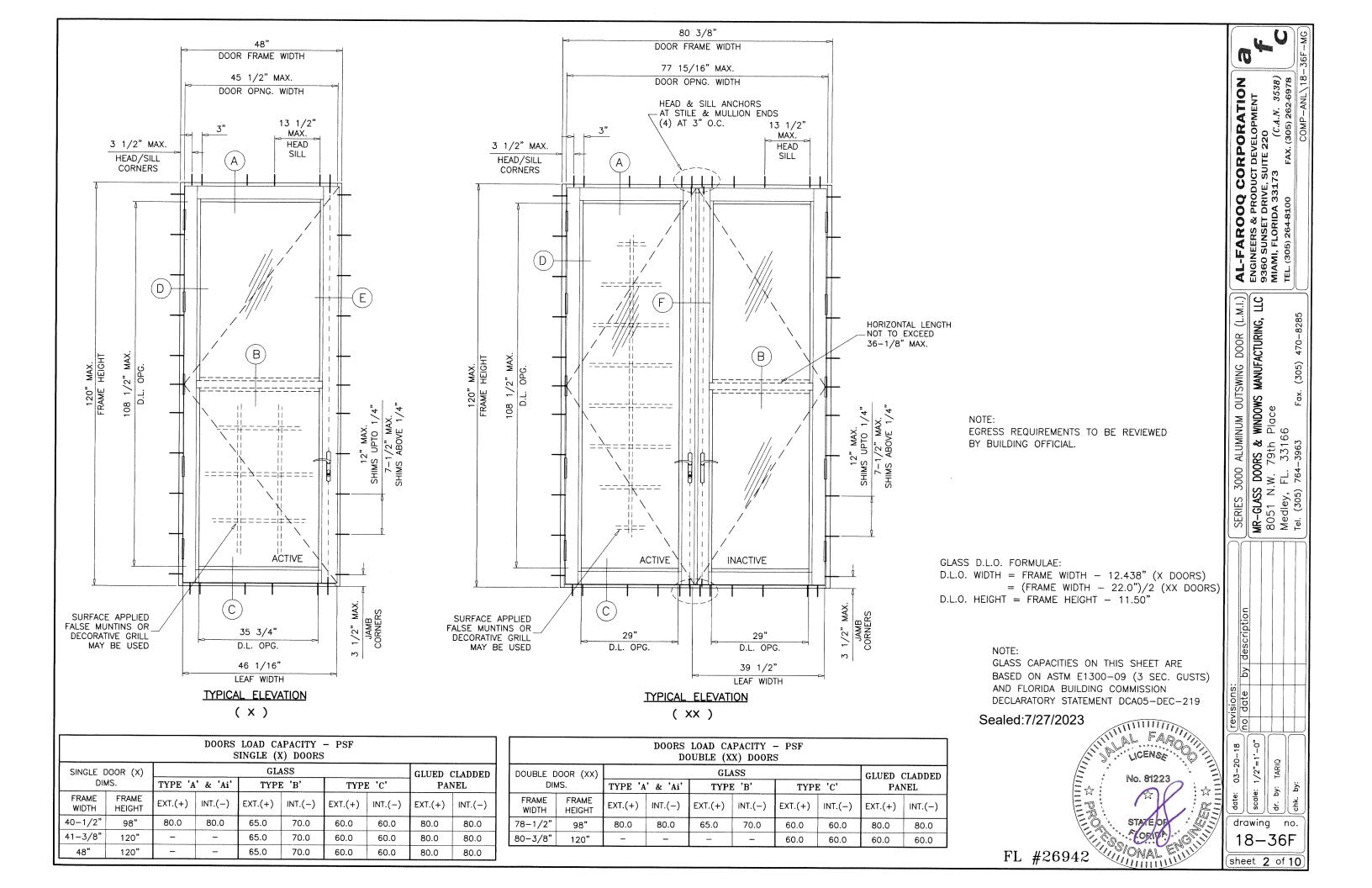
 MIAMI, FLORIDA 33173
 (C.A.N. 35

 TEL. (305) 264-8100
 FAX. (305) 262-68

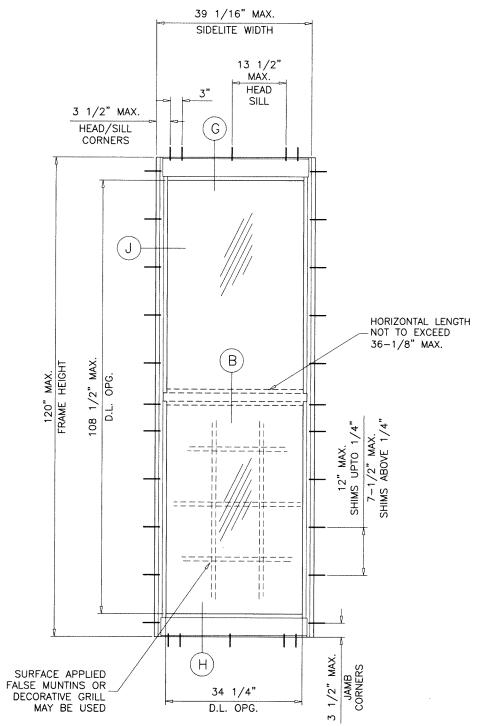
drawing no.

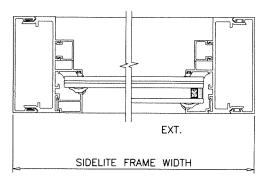
dr.

18-36F sheet 1 of 10



	DESIGN LOAD CAPACITY - PSF STAND ALONE SINGLE SIDELITES								
SIDELITE FRAME WIDTH	SIDELITE FRAME HEIGHT	GLASS TYPES 'A' & 'Ai'				i .	TYPE	GLUED CLADDED PANEL	
INCHES	INCHES	EXT.(+)	INT.(-)	EXT.(+)	INT.(-)	EXT.(+)	INT.(-)	EXT.(+)	INT.(-)
24		80.0	80.0	80.0	80.0	60.0	60.0	80.0	80.0
30		80.0	80.0	80.0	80.0	60.0	60.0	80.0	80.0
36	84	80.0	80.0	80.0	80.0	60.0	60.0	80.0	80.0
39-1/16		80.0	80.0	80.0	80.0	60.0	60.0	80.0	80.0
42		74.3	74.3	74.3	74.3	55.8	55.8	80.0	80.0
24		80.0	80.0	80.0	80.0	60.0	60.0	80.0	80.0
30		80.0	80.0	80.0	80.0	60.0	60.0	80.0	80.0
36	90	80.0	80.0	80.0	80.0	60.0	60.0	80.0	80.0
39-1/16		80.0	80.0	80.0	80.0	60.0	60.0	80.0	80.0
42		74.3	74.3	74.3	74.3	55.8	55.8	80.0	80.0
24		80.0	80.0	80.0	80.0	60.0	60.0	80.0	80.0
30	96	80.0	80.0	80.0	80.0	60.0	60.0	80.0	80.0
36	30	80.0	80.0	80.0	80.0	60.0	60.0	80.0	80.0
39-1/16		80.0	80.0	80.0	80.0	60.0	60.0	80.0	80.0
42		_	-	_	_	55.8	55.8	80.0	80.0
24		80.0	80.0	80.0	80.0	60.0	60.0	80.0	80.0
30		80.0	80.0	80.0	80.0	60.0	60.0	80.0	80.0
36	98	80.0	80.0	80.0	80.0	60.0	60.0	80.0	80.0
39-1/16		80.0	80.0	80.0	80.0	60.0	60.0	80.0	80.0
42		-		_		55.8	55.8	80.0	80.0
24			_	_	-	60.0	60.0	80.0	80.0
30			***	_		60.0	60.0	80.0	80.0
36	102	_		_	_	60.0	60.0	80.0	80.0
39-1/16		_		-	www.	60.0	60.0	80.0	80.0
42			_			55.8	55.8	80.0	80.0
24		_			-	60.0	60.0	80.0	80.0
30	Ī		-	_		60.0	60.0	80.0	80.0
36	108			-		60.0	60.0	80.0	80.0
39-1/16	Ī	-		_	_	60.0	60.0	80.0	80.0
42		_	_	_		55.8	55.8	80.0	80.0
24		_		_		60.0	60.0	80.0	80.0
30	ļ	_		_		60.0	60.0	80.0	80.0
36	114	_		_		60.0	60.0	80.0	80.0
39-1/16	ŀ	_		_		60.0	60.0	80.0	80.0
24					·	60.0	60.0	80.0	80.0
30	ŀ		_			60.0	60.0	80.0	80.0
36	120	_		_		60.0	60.0	80.0	80.0
39-1/16	120	_	_	_	_	60.0	60.0	80.0	80.0





TYPICAL ELEVATION

(0) STAND ALONE SIDELITE NOTE:

GLASS CAPACITIES ON THIS SHEET ARE BASED ON ASTM E1300-09 (3 SEC. GUSTS) AND FLORIDA BUILDING COMMISSION DECLARATORY STATEMENT DCA05-DEC-219

Sealed:7/27/2023

FL #26942

S:	by description			
revisions:	no date			
date: 03-20-18		scale: 1/2"=1'-0"	dr. by: TARIQ	cnk. by:

drawing no.

18-36F

sheet 3 of 10

(C.A.N. 3538) FAX. (305) 262-6978

 AL-FAROOQ CORPORATION

 ENGINEERS & PRODUCT DEVELOPMENT

 9360 SUNSET DRIVE, SUITE 220

 MIAMI, FLORIDA 33173
 (C.A.N. 3538)

 TEL. (305) 264-8100
 FAX. (305) 262-6978

SERIES 3000 ALUMINUM OUTSWING DOOR (L.M.I.)

MR-GLASS DOORS & WINDOWS MANUFACTURING, LLC

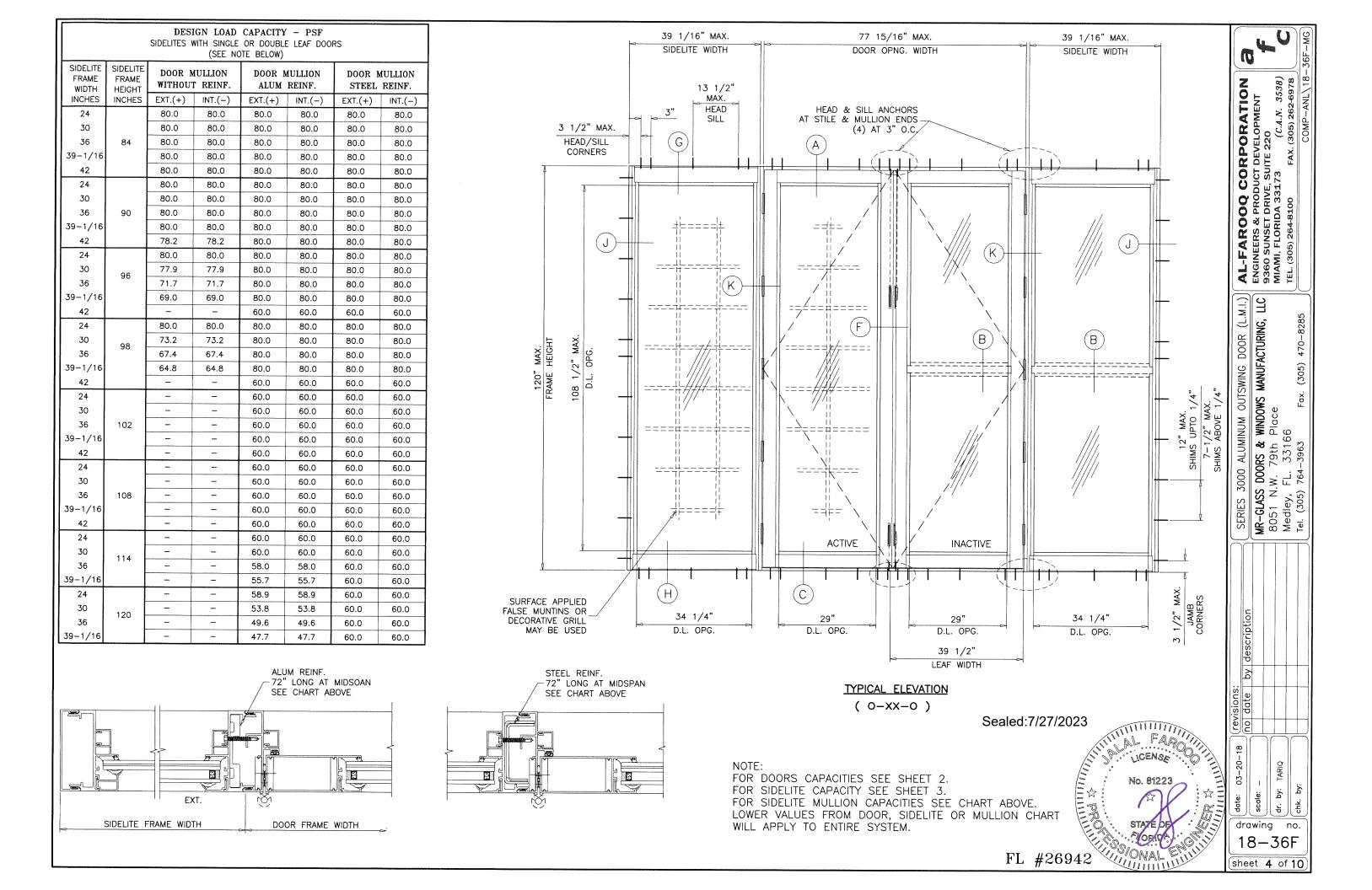
8051 N.W. 79th Place

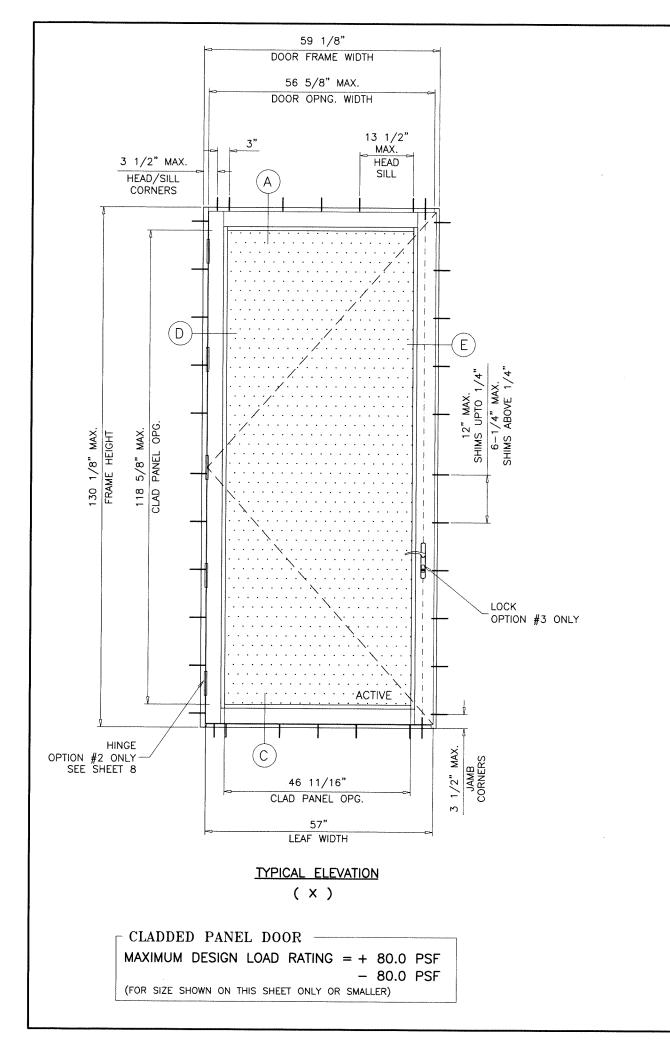
Medley, FL. 33166

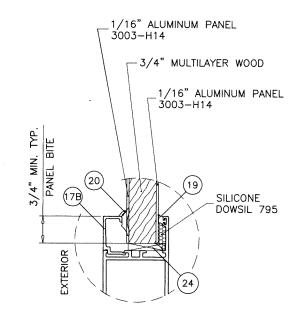
Tel. (305) 764-3963 Fax. (305) 470-8285

D.L.O. HEIGHT (SIDELITE) = FRAME HEIGHT - 11.50" D.L.O. WIDTH (SIDELITE) = FRAME WIDTH - 4.813"

GLASS D.L.O. DIMS.







7/8" OVERALL GLUED CLADDED PANEL

EXTERIOR AND INTERIOR ALUMINUM CLADDING GLUED TO CENTER CORE WITH MRG-A-30-013

Sealed:7/27/2023

No. 81223

FL #26942

AL-FAROOQ CORPORATION
ENGINEERS & PRODUCT DEVELOPMENT
9360 SUNSET DRIVE, SUITE 220
MIAMI, FLORIDA 33173 (C.A.N. 3538)
TEL. (305) 264-8100 FAX. (305) 262-6978

SERIES 3000 ALUMINUM OUTSWING DOOR (L.M.I.)

MR-GLASS DOORS & WINDOWS MANUFACTURING, LLC

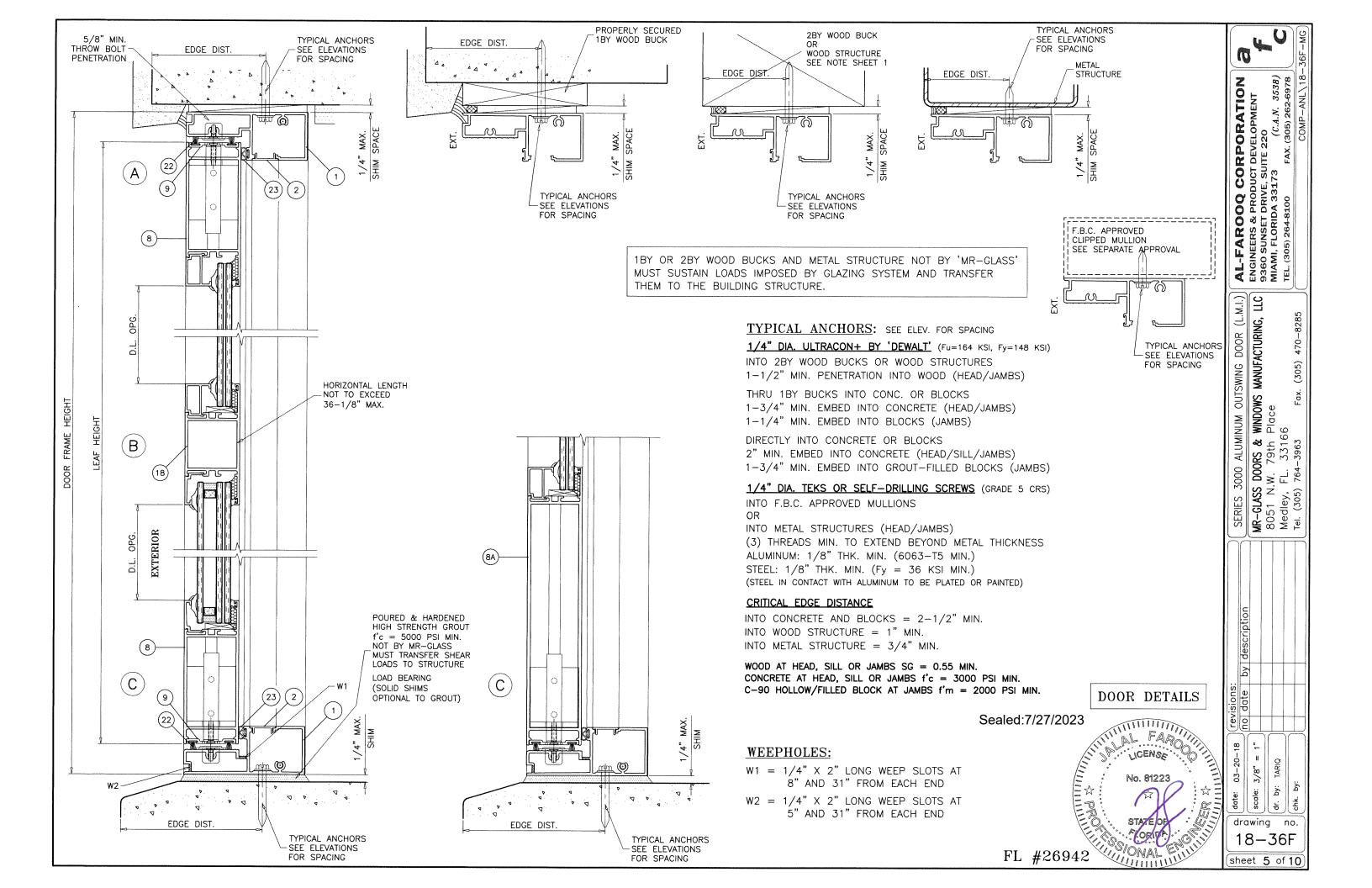
8051 N.W. 79th Place
Medley, FL. 33166

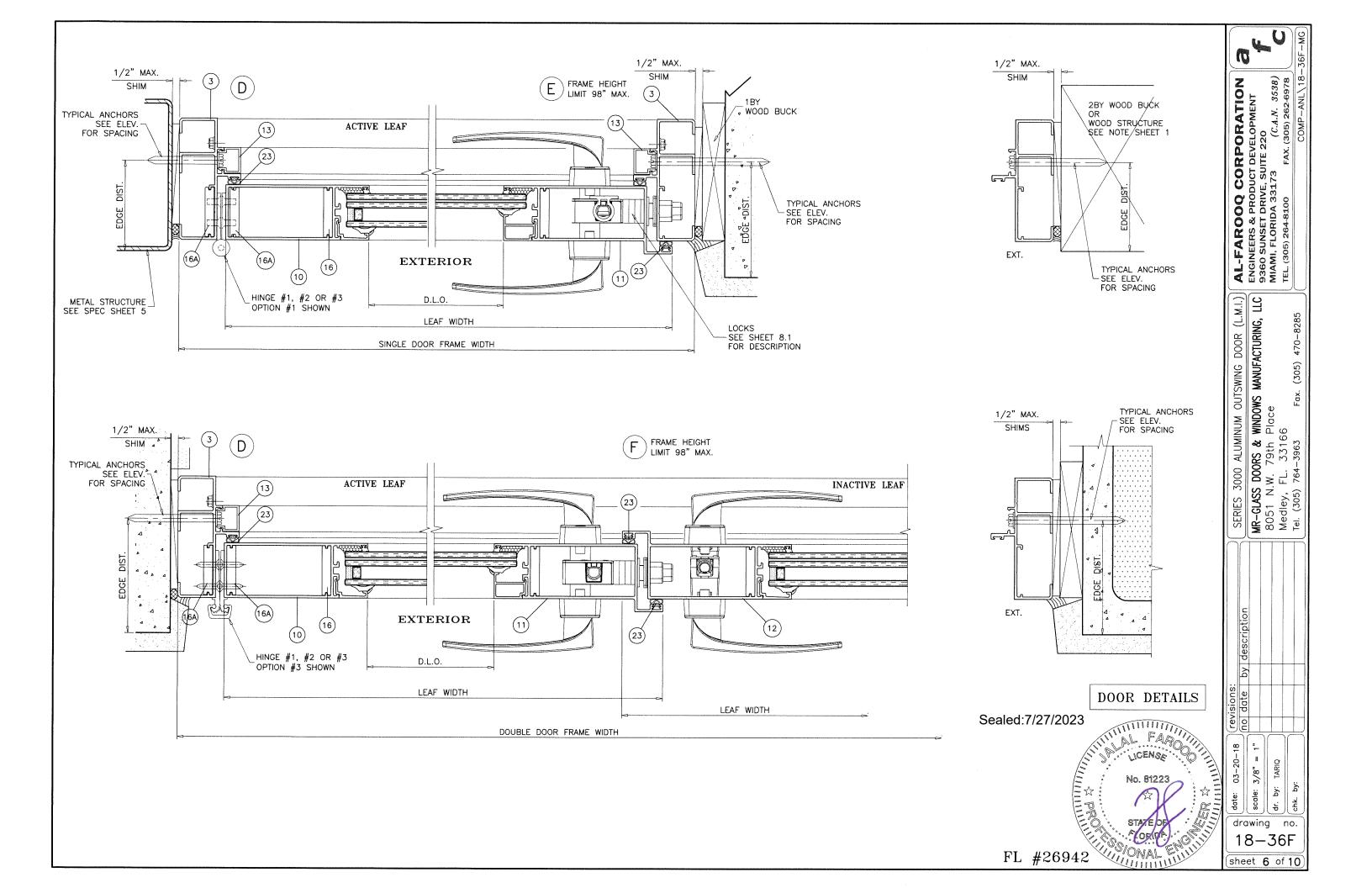
Tel. (305) 764-3963 Fax. (305) 470-8285

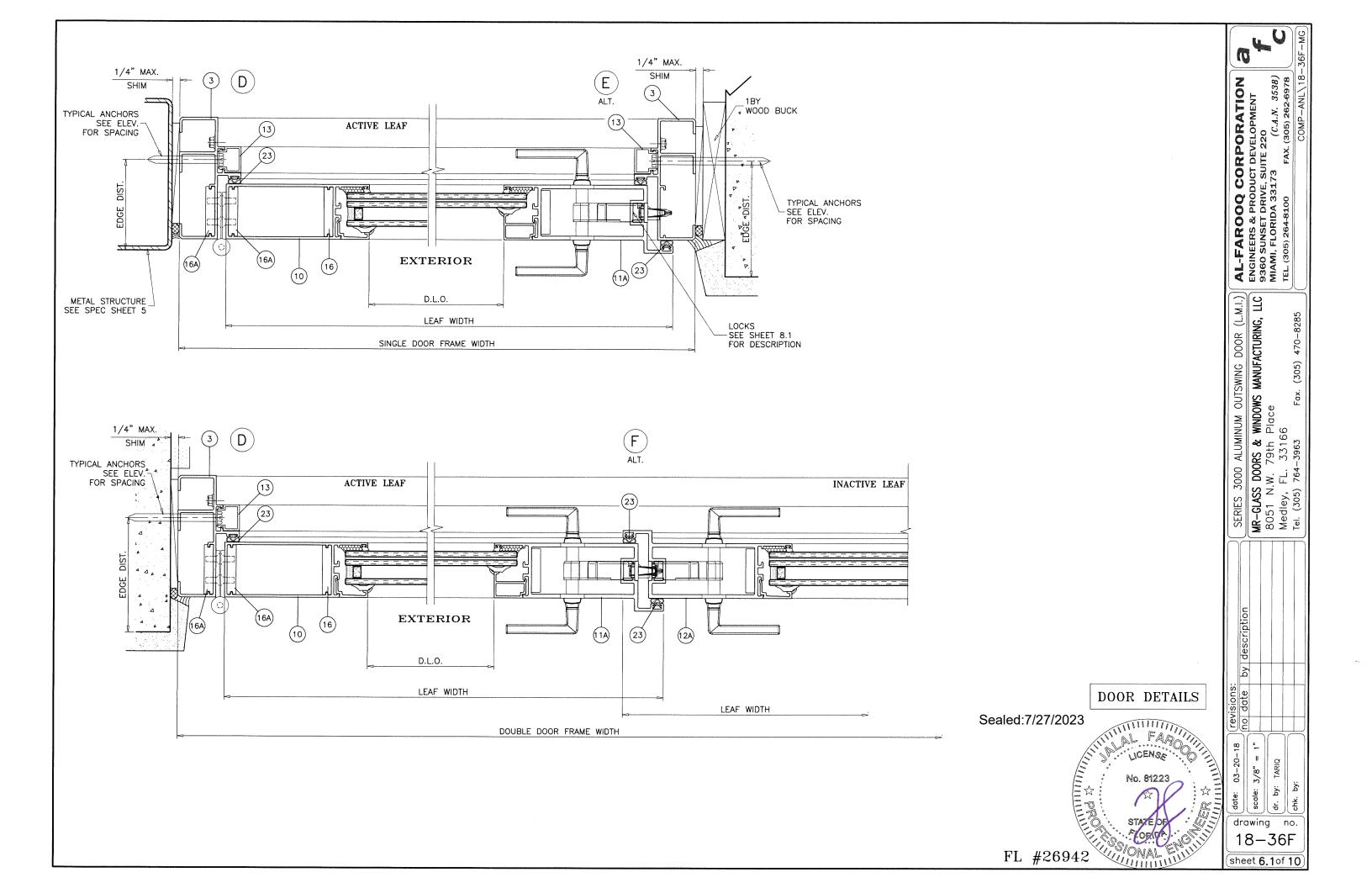
revisions:

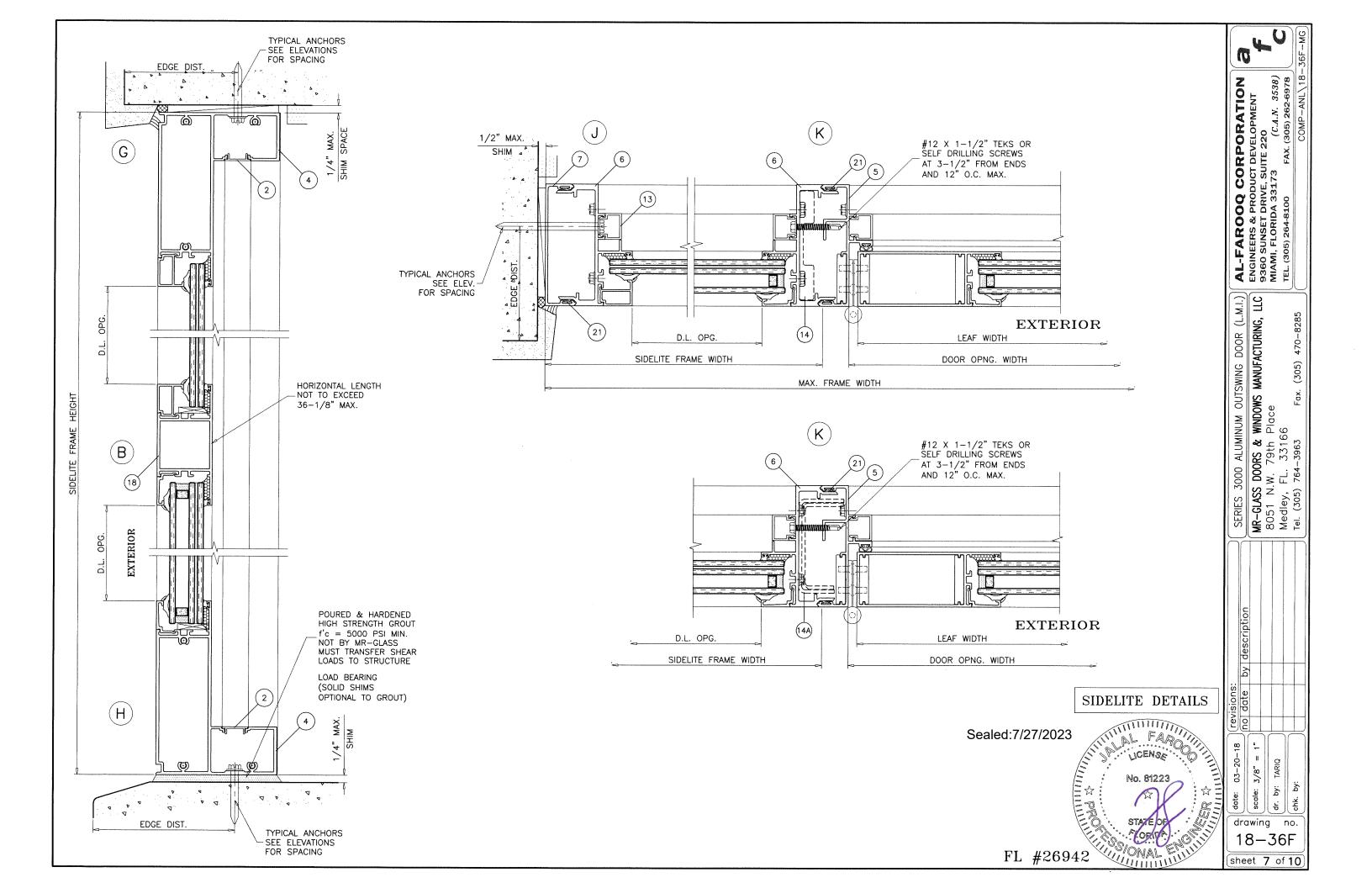
drawing no.

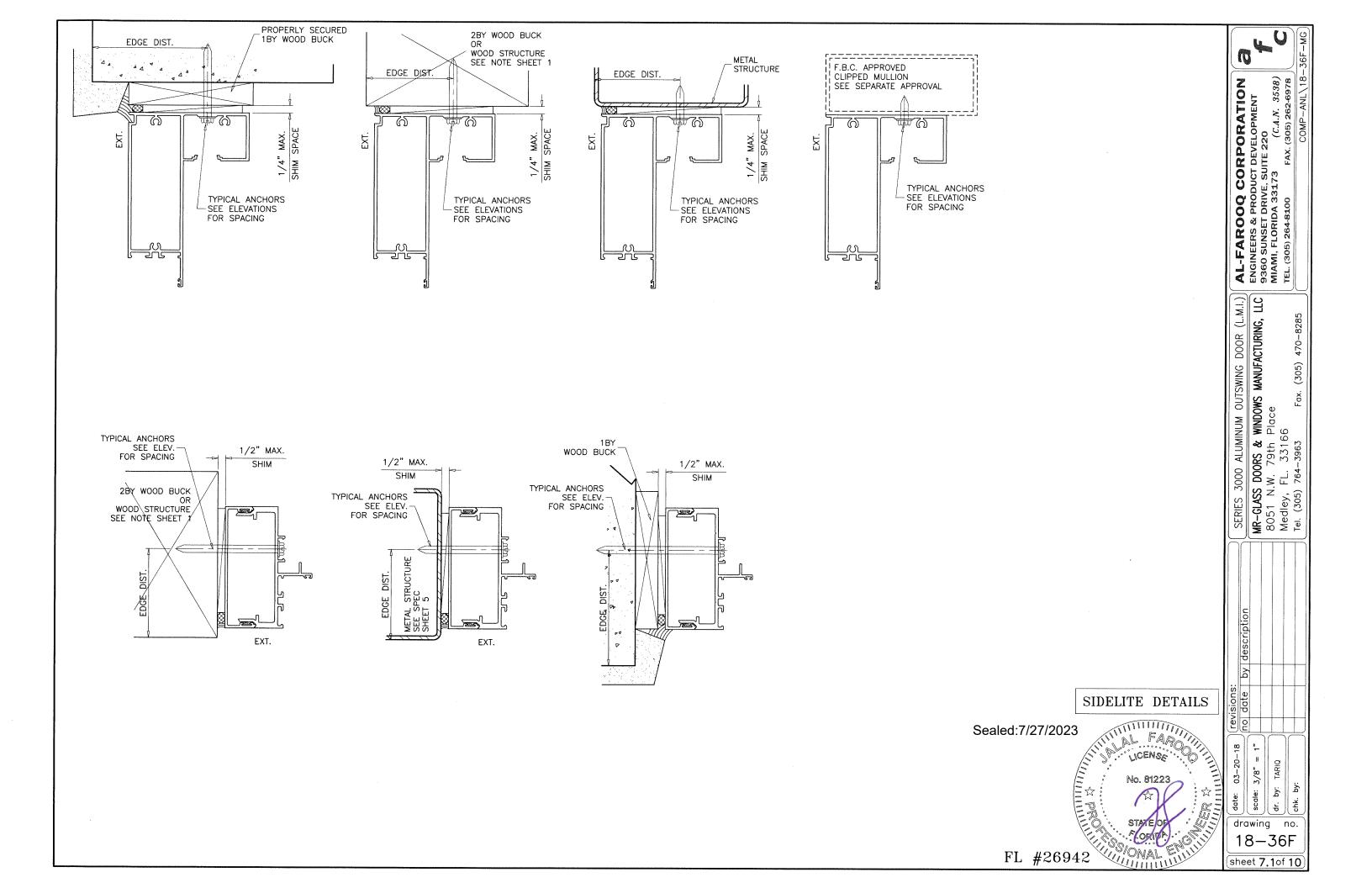
18-36F











HINGES:

OPTION #1:

7-1/2" LONG ALUMINUM BUTT HINGES F107 BY 'SULLIVAN & ASSOC.'

(3) FOR DOORS UPTO 98" HEIGHTS

(5) FOR DOORS ABOVE 98" HEIGHTS

TOP AND BOTTOM HINGES AT 8" FROM ENDS

INTERMEDIATE HINGES EQUALLY SPACED

FASTENED TO FRAME WITH

(6) #10 X 3/4" FH SELF DRILLING SCREWS

FASTENED TO LEAF WITH

(5) #10 X 3/4" PH SELF DRILLING SCREWS

4" X 4-1/2" ST. STEEL BALL BEARING HINGES BY 'REGENT/IDH'

(3) FOR DOORS UPTO 98" HEIGHTS

(4) FOR DOORS UPTO 120" HEIGHTS

(5) FOR DOORS ABOVE 120" HEIGHTS

TOP AND BOTTOM HINGES AT 6-5/8" FROM ENDS

INTERMEDIATE HINGES EQUALLY SPACED

FASTENED TO FRAME WITH

(4) #12 X 1/2" FH SELF DRILLING SCREWS

FASTENED TO LEAF WITH

(4) #12 X 1/2" FH SELF DRILLING SCREWS

OPTION #3:

CONTINUOUS ALUMINUM GEARED HINGE FM-SLF BY 'PEMKO' FASTENED TO FRAME AND LEAF WITH (22) #12 X 1/2" FH SELF DRILLING SCREWS

SEALANTS:

ALL JOINTS AND FRAME CONNECTIONS SEALED WITH WHITE/ALUMINUM COLORED SILICONE.

ITEM #	DADT //	DEOD	PEGGENERAL		
ITEM #	PART #	REQD.	DESCRIPTION	MATERIAL	MANF./SUPPLIER/REMARKS
1	E3008	AS REQD.	DOOR FRAME HEAD/SILL	6063-T6	
2	E1018	AS REQD.	FRAME COVER	6063-T6	
3	E3006	AS REQD.	DOOR FRAME JAMB	6063-T6	
4	E3011	AS REQD.	SIDELITE TOP & BOTTOM FRAME	6063-T6	-
5	E3007	AS REQD.	SIDELITE JAMB FEMALE	6063-T6	-
6	E3009	AS REQD.	SIDELITE JAMB MALE	6063-T6	_
7	E3010	AS REQD.	SIDELITE SLIP ON JAMB	6063-T6	_
8	E3001	AS REQD.	LEAF TOP & BOTTOM RAIL	6063-T6	_
8A	E3020	AS REQD.	HIGH BOTTOM RAIL	6063-T6	_
9	E3005	AS REQD.	LEAF W'STRIP ADAPTER	6063-T6	_
10	E3002	AS REQD.	HINGE STILE	6063-T6	_
11	E3003	AS REQD.	LOCK STILE	6063-T6	FOR LOCK OPTIONS #1 & #2
11A	E3024	AS REQD.	ALT. LOCK STILE	6063-T6	FOR LOCK OPTION #3
12	E3004	AS REQD.	ASTRAGAL STILE	6063-T6	FOR LOCK OPTIONS #1 & #2
12A	E3023	AS REQD.	ALT. ASTRAGAL STILE	6063-T6	FOR LOCK OPTION #3
13	E3014	AS REQD.	SNAP COVER	6063-T5	-
14	E3013	AS REQD.	SIDELITE ALUM REINF, 72" LONG, CENTERED IN SPAN	6063-T6	-
14A		AS REQD.	SIDELITE STEEL REINF, 72" LONG, CENTERED IN SPAN	STEEL	A36, Fu MIN. = 58 KSI
15	E3015	AS REQD.	SHEAR BLOCK	6063-T6	3" LONG
15A	E3019	AS REQD.	SHEAR BLOCK	6063-T6	3" LONG
16	E3016	AS REQD.	SHEAR BLOCK NUT	6063-T6	3" LONG
16A	E3016	2/ HINGE	HINGE BACK-UP PLATE	6063-T6	8-1/2" LONG @ FRAME, 4-3/4" LONG @ LEAF
17	E9001	AS REQD.	GLAZING BEAD (LAM. GLASS)	6063-T6	_
17A	E9002	AS REQD.	GLAZING BEAD (INSUL. LAM. GLASS)	6063-T6	_
17B	E9003	AS REQD.	GLAZING BEAD (CLADDED PANEL)	6063-T6	-
18	E3012	AS REQD.	INTERMEDIATE HORIZONTAL	6063-T6	-
19	G30-01	AS REQD.	INTERIOR GLAZING SPACER	SANTOPRENE	DUROMETER 70±5 SHORE A
20	G10-04	AS REQD.	EXTERIOR GLAZING GASKET	SANTOPRENE	DUROMETER 70±5 SHORE A
21	G30-02	AS REQD.	DOUBLE FIN AIR SEAL W'STRIPPING	SANTOPRENE	DUROMETER 70±5 SHORE A
22	W71325NK	AS REQD.	PILE W'STRIPPING	WOOL	ULTRAFAB
23	G10-05	AS REQD.	BULB W'STRIPPING	SANTOPRENE	EPDM
24	_	2/ LITE	SETTING BLOCK, 1/8" X 1" X 4" LONG	EPDM	AT 6" FROM EACH END, DUROMETER 80±5
26	#12 X 1-1/2"	AS REQD.	FRAME ASSEMBLY SCREWS	ST. STEEL	HWH SMS
27	3/8 X 1"	AS REQD.	SHEAR BLOCK FASTENERS	ST. STEEL	HEX SOCKET HEAD SCREWS
28	#12 X 1-1/2"	AS REQD.	SHEAR BLOCK FASTENERS	ST. STEEL	HWH SMS

Sealed:7/27/2023 Paled:7/27/2023

No. 81223

STATE OF THE MEDICAL PROPERTY OF THE MEDICAL PROPE

03-20-18 <u>ئ</u>

(C.A.N. 3538) FAX. (305) 262-6978

 AL-FAROOQ CORPORATION

 ENGINEERS & PRODUCT DEVELOPMENT

 9360 SUNSET DRIVE, SUITE 220

 MIAMI, FLORIDA 33173
 (C.A.N. 3538)

 TEL. (305) 264-8100
 FAX. (305) 262-6978

SERIES 3000 ALUMINUM OUTSWING DOOR (L.M.I.)

MR-GLASS DOORS & WINDOWS MANUFACTURING, LLC

8051 N.W. 79th Place
Medley, FL. 33166

Tel. (305) 764-3963 Fax. (305) 470-8285

å. drawing

18-36F sheet 8 of 10

LOCKS:

OPTION #1:

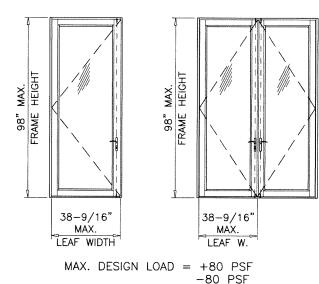
ACTIVE LEAF:

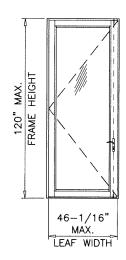
3 POINT LOCK ASSEMBLY DL01-6065 BY 'INTERLOCK USA INC.' (1) LOCKING POINTS ENGAGING AT INACTIVE LEAF AT STRIKE PLATE 1/2" DIA. BOLTS WITH 5/8" THROW (1) AT TOP ENGAGING FRAME HEAD AND (1) AT BOTTOM ENGAGING FRAME SILL THROW BOLTS ATTACHED TO LOCK BY 3/8" CONNECTING RODS LOCK HANDLE LOCATED AT 42-1/2" FROM BOTTOM

INACTIVE LEAF:

2 POINT LOCK ASSEMBLY BY 'INTERLOCK USA INC.' 1/2" DIA. BOLTS WITH 5/8" THROW AT TOP AND BOTTOM ENGAGING FRAME HEAD AND FRAME SILL

THROW BOLTS ATTACHED TO LOCK BY 3/8" CONNECTING RODS LOCK LOCATED AT 42-1/2" FROM BOTTOM





MAX. DESIGN LOAD = +65 PSF -70 PSF

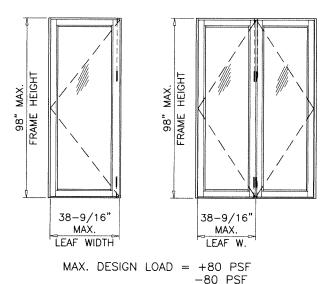
OPTION #2:

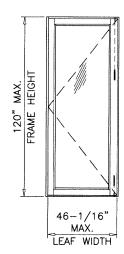
ACTIVE LEAF:

SURFACE BOLTS BY 'SULLIVAN & ASSOC.' MANUALLY OPERATED LEVERS MOUNTED ON STILE FACE, LOCATED AT 12" AND 68" FROM BOTTOM FASTENED TO LOCK STILE WITH #8 X 3/4" FH SMS (2) SCREWS PER BOLT

INACTIVE LEAF

CONCEALED FLUSH BOLTS BY 'SULLIVAN & ASSOC.' MANUALLY OPERATED LEVERS MOUNTED ON INSIDE FACE OF LEAF STILE LOCATED AT 28" FROM TOP AND 12" FROM BOTTOM FASTENED TO LOCK STILE WITH #8 X 3/4" FH SMS (2) PER BOLT





MAX. DESIGN LOAD = +65 PSF -70 PSF

DOOR HANDLES:

SURFACE MOUNT METALLIC HANDLES AT 42-1/2" FROM BOTTOM FASTENED TO ACTIVE AND INACTIVE LEAF LOCK STILES WITH (2) 1/4-20 X 1-13/16" CONE HEAD MS

OPTION #3:

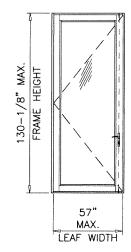
ACTIVE LEAF:

MULTI POINT LOCK ASSEMBLY DL01-6065 BY 'INTERLOCK USA INC.' (3) LOCKING POINTS ENGAGING AT JAMB STRIKE PLATE LOCATED AT 22", 39" AND 54-1/2" FROM BOTTOM 1/2" DIA. BOLTS WITH 5/8" THROW (1) AT TOP ENGAGING FRAME HEAD AND (1) AT BOTTOM ENGAGING FRAME SILL THROW BOLTS ATTACHED TO LOCK BY 3/8" CONNECTING RODS

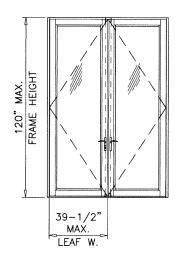
INACTIVE LEAF:

2 POINT LOCK ASSEMBLY BY 'INTERLOCK USA INC.' 1/2" DIA. BOLTS WITH 5/8" THROW AT TOP AND BOTTOM ENGAGING FRAME HEAD AND FRAME SILL THROW BOLTS ATTACHED TO LOCK BY 3/8" CONNECTING RODS LOCK LOCATED AT 42-1/2" FROM BOTTOM


LOCK HANDLE LOCATED AT 42-1/2" FROM BOTTOM



MAX. DESIGN LOAD = +80 PSF -80 PSF



MAX. DESIGN LOAD = +60 PSF -60 PSF



(C.A.N. 3538) FAX. (305) 262-6978

 AL-FAROOQ CORPORATION

 ENGINEERS & PRODUCT DEVELOPMENT

 9360 SUNSET DRIVE, SUITE 220

 MIAMI, FLORIDA 33173
 (C.A.N. 3538)

 TEL. (305) 264-8100
 FAX. (305) 262-6978

MR-GLASS DOORS & WINDOWS MANUFACTURING, LLC 8051 N.W. 79th Place Medley, FL. 33166 Tel. (305) 764-3963 Fax. (305) 470-8285

SERIES 3000 ALUMINUM OUTSWING DOOR (L.M.I.)

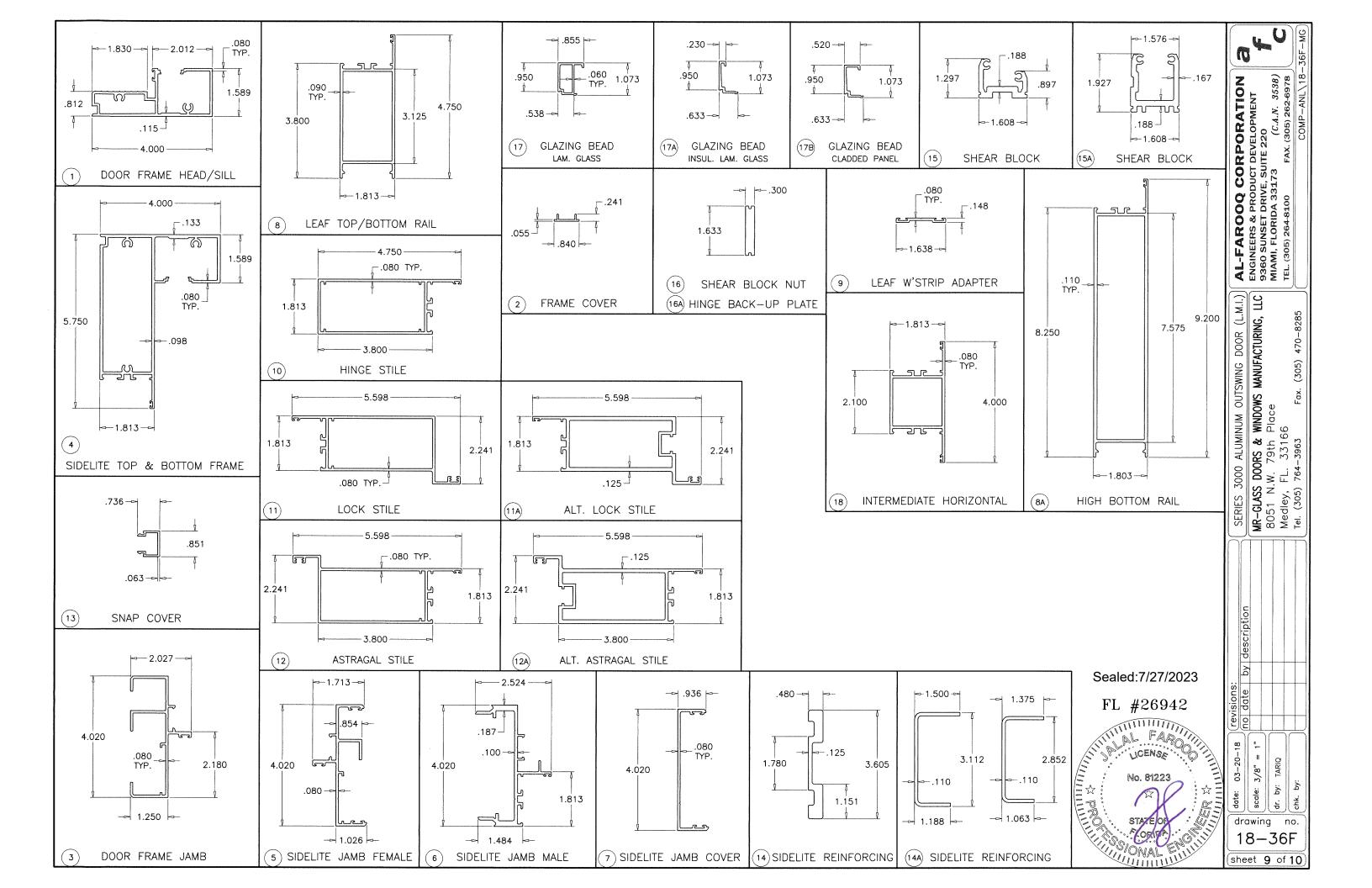
description 9 G

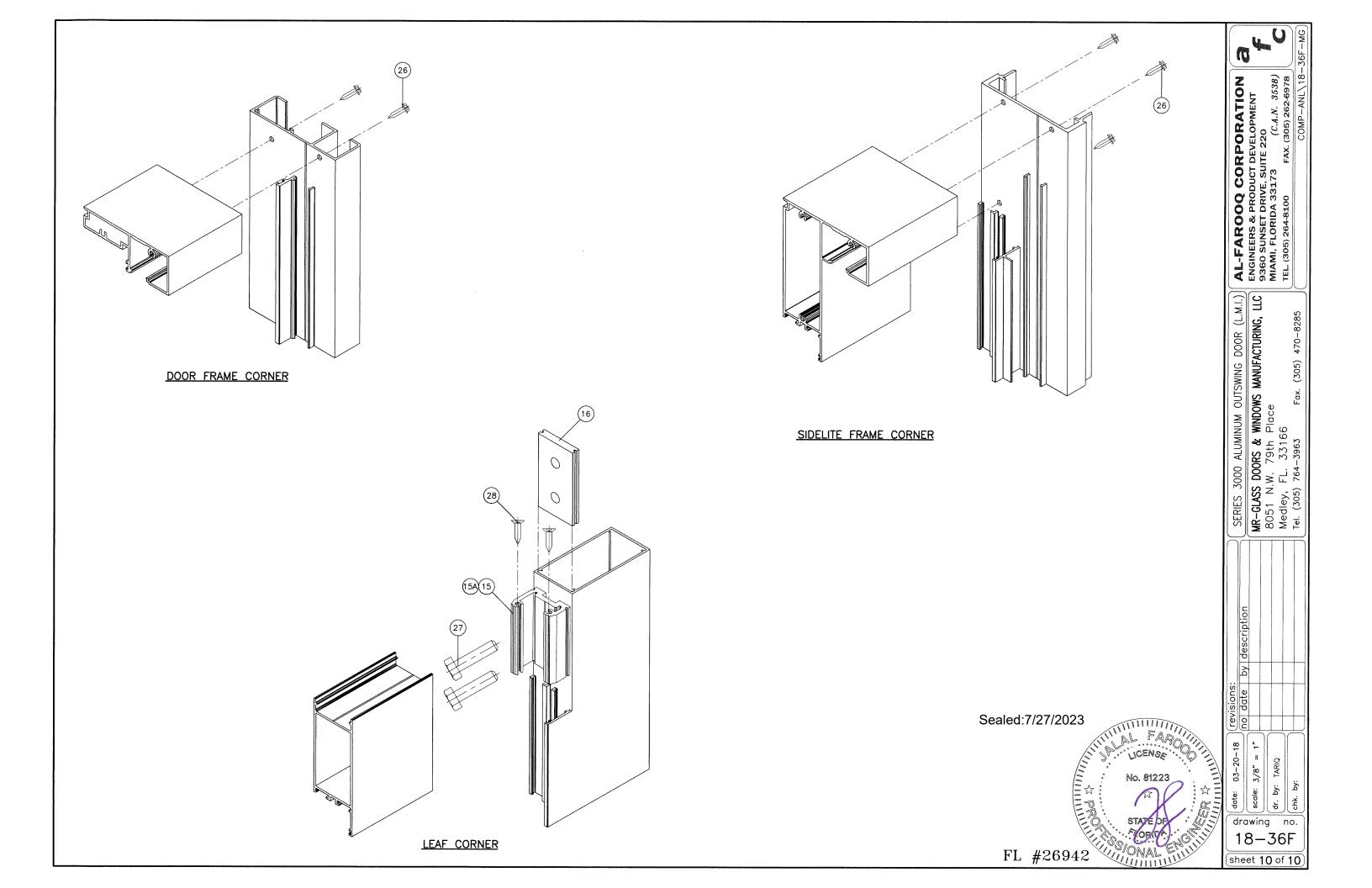
18 3/8" ь<u>ў</u>

drawing no. 18-36F

sheet **8.1**of **10**

(4) 1/4-20 X 5/16" SET SCREWS





HINGES:

OPTION #1:

7-1/2" LONG ALUMINUM BUTT HINGES F107 BY 'SULLIVAN & ASSOC.'

(3) FOR DOORS UPTO 98" HEIGHTS

(5) FOR DOORS ABOVE 98" HEIGHTS

TOP AND BOTTOM HINGES AT 8" FROM ENDS

INTERMEDIATE HINGES EQUALLY SPACED

FASTENED TO FRAME WITH

(6) #10 X 3/4" FH SELF DRILLING SCREWS

FASTENED TO LEAF WITH

(5) #10 X 3/4" PH SELF DRILLING SCREWS

4" X 4-1/2" ST. STEEL BALL BEARING HINGES BY 'REGENT/IDH'

- (3) FOR DOORS UPTO 98" HEIGHTS
- (4) FOR DOORS UPTO 120" HEIGHTS
- (5) FOR DOORS ABOVE 120" HEIGHTS

TOP AND BOTTOM HINGES AT 6-5/8" FROM ENDS

INTERMEDIATE HINGES EQUALLY SPACED

FASTENED TO FRAME WITH

(4) #12 X 1/2" FH SELF DRILLING SCREWS

FASTENED TO LEAF WITH

(4) #12 X 1/2" FH SELF DRILLING SCREWS


OPTION #3:

CONTINUOUS ALUMINUM GEARED HINGE FM-SLF BY 'PEMKO' FASTENED TO FRAME AND LEAF WITH (22) #12 X 1/2" FH SELF DRILLING SCREWS

SEALANTS:

ALL JOINTS AND FRAME CONNECTIONS SEALED WITH WHITE/ALUMINUM COLORED SILICONE.

ITEM #	PART #	REQD.	DESCRIPTION	MATERIAL	MANF./SUPPLIER/REMARKS
1	E3008	AS REQD.	DOOR FRAME HEAD/SILL	6063-T6	-
2	E1018	AS REQD.	FRAME COVER	6063-T6	-
3	E3006	AS REQD.	DOOR FRAME JAMB	6063-T6	-
4	E3011	AS REQD.	SIDELITE TOP & BOTTOM FRAME	6063-T6	
5	E3007	AS REQD.	SIDELITE JAMB FEMALE	6063-T6	_
6	E3009	AS REQD.	SIDELITE JAMB MALE	6063-T6	_
7	E3010	AS REQD.	SIDELITE SLIP ON JAMB	6063-T6	-
8	E3001	AS REQD.	LEAF TOP & BOTTOM RAIL	6063-T6	_
8A	E3020	AS REQD.	HIGH BOTTOM RAIL	6063-T6	_
9	E3005	AS REQD.	LEAF W'STRIP ADAPTER	6063-T6	-
10	E3002	AS REQD.	HINGE STILE	6063-T6	_
11	E3003	AS REQD.	LOCK STILE	6063-T6	-
11A	E3024	AS REQD.	ALT. LOCK STILE	6063-T6	-
12	E3004	AS REQD.	ASTRAGAL STILE	6063-T6	
12A	E3023	AS REQD.	ALT. ASTRAGAL STILE	6063-T6	_
13	E3014	AS REQD.	SNAP COVER	6063-T5	-
14	E3013	AS REQD.	SIDELITE ALUM REINF, 72" LONG, CENTERED IN SPAN	6063-T6	-
14A	_	AS REQD.	SIDELITE STEEL REINF, 72" LONG, CENTERED IN SPAN	STEEL	A36, Fu MIN. = 58 KSI
15	E3015	AS REQD.	SHEAR BLOCK	6063-T6	3" LONG
15A	E3019	AS REQD.	SHEAR BLOCK	6063-T6	3" LONG
16	E3016	AS REQD.	SHEAR BLOCK NUT	6063-T6	3" LONG
16A	E3016	2/ HINGE	HINGE BACK-UP PLATE	6063-T6	8-1/2" LONG @ FRAME, 4-3/4" LONG @ LEAF
17	E9001	AS REQD.	GLAZING BEAD (LAM. GLASS)	6063-T6	-
17A	E9002	AS REQD.	GLAZING BEAD (INSUL. LAM. GLASS)	6063-T6	-
17B	E9003	AS REQD.	GLAZING BEAD (CLADDED PANEL)	6063-T6	-
18	E3012	AS REQD.	INTERMEDIATE HORIZONTAL	6063-T6	-
19	G30-01	AS REQD.	INTERIOR GLAZING SPACER	SANTOPRENE	DUROMETER 70±5 SHORE A
20	G10-04	AS REQD.	EXTERIOR GLAZING GASKET	SANTOPRENE	DUROMETER 70±5 SHORE A
21	G30-02	AS REQD.	DOUBLE FIN AIR SEAL W'STRIPPING	SANTOPRENE	DUROMETER 70±5 SHORE A
22	W71325NK	AS REQD.	PILE W'STRIPPING	WOOL	ULTRAFAB
23	G10-05	AS REQD.	BULB W'STRIPPING	SANTOPRENE	EPDM
24	-	2/ LITE	SETTING BLOCK, 1/8" X 1" X 4" LONG	EPDM	AT 6" FROM EACH END, DUROMETER 80±5
26	#12 X 1-1/2"	AS REQD.	FRAME ASSEMBLY SCREWS	ST. STEEL	HWH SMS
27	3/8 X 1"	AS REQD.	SHEAR BLOCK FASTENERS	ST. STEEL	HEX SOCKET HEAD SCREWS
28	#12 X 1-1/2"	AS REQD.	SHEAR BLOCK FASTENERS	ST. STEEL	HWH SMS



revisions: by: 유 유 drawing no.

18-36F

sheet 8 of 10

 AL-FAROOQ CORPORATION

 ENGINEERS & PRODUCT DEVELOPMENT

 9360 SUNSET DRIVE, SUITE 220

 MIAMI, FLORIDA 33173
 (C.A.N. 3538)

 TEL. (305) 264-8100
 FAX. (305) 262-6978

SERIES 3000 ALUMINUM OUTSWING DOOR (L.M.I.)

MR-CLASS DOORS & WINDOWS MANUFACTURING, LLC
8051 N.W. 79th Place
Medley, FL. 33166
Tel. (305) 764-3963 Fax. (305) 470-8285