BCIS Home Log In User Registration Hot Topics Submit Surcharge Stats & Facts Publications Contact Us BCIS Site Map Links

FL20352-R4

Revision

Approved

2023

Business & Professional Regulation



Search

Degatherer of Business

Product Approval USER: Public User

Product Approval Menu > Application Detail

OFFICE OF THE

FL # Application Type Code Version Application Status

Comments Archived

Product Manufacturer Address/Phone/Email

Authorized Signature

Technical Representative Address/Phone/Email

Quality Assurance Representative Address/Phone/Email

Category Subcategory

Compliance Method

Mr-Glass Doors & Windows Manufacturing, LLC 8051 NW 79th Place Medley, FL 33166 (305) 470-8284 ulises@mrglasswindows.com

Ulises Senaris ulises@mrglasswindows.com

Augusto Arias 8120 NW 84th St Medley, FL 33166 (305) 470-8284 aarias@mrglasswindows.com

Windows Single Hung

Evaluation Report from a Florida Registered Architect or a Licensed Florida Professional Engineer Evaluation Report - Hardcopy Received

Florida Engineer or Architect Name who developed the Evaluation Report Florida License Quality Assurance Entity Quality Assurance Contract Expiration Date Validated By Jalal Farooq

PE-81223 Keystone Certifications, Inc. 08/27/2025 Abel Carrasco, PE

Certificate of Independence

FL20352 R4 COI SS - Certificate of Independence 2023.pdf

 Referenced Standard and Year (of Standard)
 Standard
 Year

 TAS 201
 1994

 TAS 202
 1994

 TAS 203
 1994

Equivalence of Product Standards Certified By

Sections from the Code

Product Approval Method	Method 1 Option D
Date Submitted	07/25/2023
Date Validated	07/26/2023
Date Pending FBC Approval	07/28/2023
Date Approved	10/17/2023

Summary of Products

//		_
FL #	Model, Number or Name	Description
20352.1	Series MG-200 Aluminum Single Hung Window	Large missile impact resistant aluminum single hung window.
Limits of Use Approved for use in Approved for use ou Impact Resistant: Ye Design Pressure: +8 Other: See attached o combination and install	t side HVHZ: Yes es 0/-140 Irawing W16-20 for span vs. load	Installation Instructions FL20352 R4 II SS - MG-200 SH (LMI) -DWG W16-20 (2023).pdf Verified By: Jalal Farooq PE 81223 Created by Independent Third Party: Yes Evaluation Reports FL20352 R4 AE SS - MG-200 SH (LMI) -PAE 2023.pdf Created by Independent Third Party: Yes
20352.2	Series MG-200 Aluminum Single Hung Window	Small missile impact resistant aluminum single hung window.
Limits of Use Approved for use in HVHZ: Yes Approved for use outside HVHZ: Yes Impact Resistant: Yes Design Pressure: +80/-140 Other: See attached drawing W16-21 for span vs. load combination and installation details.		Installation InstructionsFL20352 R4 II SS - MG-200 SH (SMI) -DWG W16-21(2023).pdfVerified By: Jalal Farooq PE 81223Created by Independent Third Party: YesEvaluation ReportsFL20352 R4 AE SS - MG-200 SH (SMI) -PAE 2023.pdfCreated by Independent Third Party: Yes



Contact Us :: 2601 Blair Stone Road, Tallahassee FL 32399 Phone: 850-487-1824

The State of Florida is an AA/EEO employer. Copyright 2007-2013 State of Florida. :: Privacy Statement :: Accessibility Statement :: Refund Statement

Under Florida law, email addresses are public records. If you do not want your e-mail address released in response to a public-records request, do not send electronic mail to this entity. Instead, contact the office by phone or by traditional mail. If you have any questions, please contact 850.487.1395. *Pursuant to Section 455.275(1), Florida Statutes, effective October 1, 2012, licensees licensed under Chapter 455, F.S. must provide the Department with an email address if they have one. The emails provided may be used for official communication with the licensee. However email addresses are public record. If you do not wish to supply a personal address, please provide the Department with an email address which can be made available to the public. To determine if you are a licensee under Chapter 455, F.S., please click <u>here</u>.





AL-FAROOQ CORPORATION


CONSULTING ENGINEERS & PRODUCT DEVELOPMENT

January 23, 2023

Product Approval Administrator Building Codes & Standards Section Department of Business & Professional Regulations 1940 North Monroe Street, Suite 90 Tallahassee, FL 32399-2100

To whom it may concern,

As the design engineer retained to prepare the product approval(s) associated with this letter as shown below on this same web page, I do hereby declare that I do not have and will not have any financial interest in any company manufacturing or distributing the referenced product(s), nor do I have or will have any financial interest with any other entity involved in the approval process of the referenced product(s).



Sealed: 1/23/2023



AL-FAROOQ CORPORATION

CONSULTING ENGINEERS & PRODUCT DEVELOPMENT

PRODUCT APPROVAL EVALUATION RULE CHAPTER #61G20-3 • METHOD 1 OPTION D

FL 20352 Date: 07/24/2023

Detailed Product Description:

Manufacturer: MR-GLASS DOORS & WINDOWS MANUFACTURING LLC.

Manufacturer Address: 8051 NW 79th PLACE, MEDLEY, FL 33166

Model Name: SERIES MG-200 ALUMINUM SINGLE HUNG WINDOW

Maximum Load: +80 PSF, -140 PSF (Large Missile Impact)

Installation Drawings # W16-20

This product complies with the High Velocity Hurricane Zone (HVHZ) testing requirements.

For maximum sizes, combination of span vs loads and anchor type refer to installation drawings.

	,	1	,1		e			
Comparative analysis used <u>X</u> Yes <u>No</u>								
Manda	tory Tests (Tested	l in accordance with A	AMA 101/I.S.2/	NAFS/TAS-2	202)			
TEST	DESCRIPTION	TEST LOCATION	TEST REPORT DATE	TEST REPORT #	Test Sealed by			
ASTM E283	Air Infiltration Leakage	Fenestration Testing Laboratory, Inc.	03/11/2016	FTL-8827	Idalmis Ortega, P.E.			
ASTM E331 OR ASTM 547 & TAS 202	Water Penetration	Fenestration Testing Laboratory, Inc.	03/11/2016	FTL-8827	Idalmis Ortega, P.E.			
ASTM E330 & TAS 202	Uniform Static Air Press.	Fenestration Testing Laboratory, Inc.	03/11/2016	FTL-8827	Idalmis Ortega, P.E.			
ASTM F 588	Forced Entry	Fenestration Testing Laboratory, Inc.	03/11/2016	FTL-8827	Idalmis Ortega, P.E.			
Suj	oplemental Tests	(Tested in accordance	with TAS-201 a	nd TAS-203)				
TEAT	DECODUDTION	TECTION	TEGT DEDODT	TEAT	- .			

TEST	Г	DESCRIPTION	TEST LOCATION	TEST REPORT	TEST	Test
				DATE	REPORT #	Sealed by
FBC 162 (TAS 201 &	-	Large Missile Impact & Cyclic	Fenestration Testing Laboratory, Inc.	03/11/2016	FTL-8827	Idalmis Ortega, P.E.

Under the limitations of the attached installation drawings, to the best of my knowledge and ability, the above product conforms to the requirements of the 2023 Florida Building Code.

Evaluation Report Engineer:

Jalal Farooq PE # 81223 Al-Farooq Corporation EB # 3538



Sealed: 7/24/2023

THESE WINDOWS ARE RATED FOR LARGE & SMALL MISSILE IMPACT. SHUTTERS ARE NOT REQUIRED.

SERIES MG-200

ALUMINUM SINGLE HUNG WINDOW

DESIGN LOAD RATINGS FOR THESE WINDOWS TO BE AS PER CHARTS SHOWN ON SHEET 3.

APPROVAL APPLIES TO SINGLE UNITS OR SIDE BY SIDE COMBINATIONS OF S.H./S.H. OR SINGLE HUNG WITH OTHER WINDOW TYPES IN MODULES OF TWO OR MORE WINDOWS USING F.B.C. APPROVED MULLIONS IN BETWEEN. LOWER DESIGN PRESSURE FROM WINDOWS OR MULLION APPROVAL WILL APPLY TO ENTIRE SYSTEM.

THIS PRODUCT HAS BEEN DESIGNED AND TESTED TO COMPLY WITH THE REQUIREMENTS OF THE 2020 (7TH EDITION)/2023 (8TH EDITION) FLORIDA BUILDING CODE INCLUDING HIGH VELOCITY HURRICANE ZONE (HVHZ).

1BY OR 2BY WOOD BUCKS & BUCK FASTENERS BY OTHERS. MUST BE DESIGNED AND INSTALLED ADEQUATELY TO TRANSFER APPLIED PRODUCT LOADS TO THE BUILDING STRUCTURE.

ANCHORS SHALL BE CORROSION RESISTANT, SPACED AS SHOWN ON DETAILS AND INSTALLED PER MANUF'S INSTRUCTIONS. SPECIFIED EMBEDMENT TO BASE MATERIAL SHALL BE BEYOND WALL DRESSING OR STUCCO.

A LOAD DURATION INCREASE IS USED IN DESIGN OF ANCHORS INTO WOOD ONLY.

ALL SHIMS TO BE HIGH IMPACT, NON-METALLIC AND NON-COMPRESSIBLE.

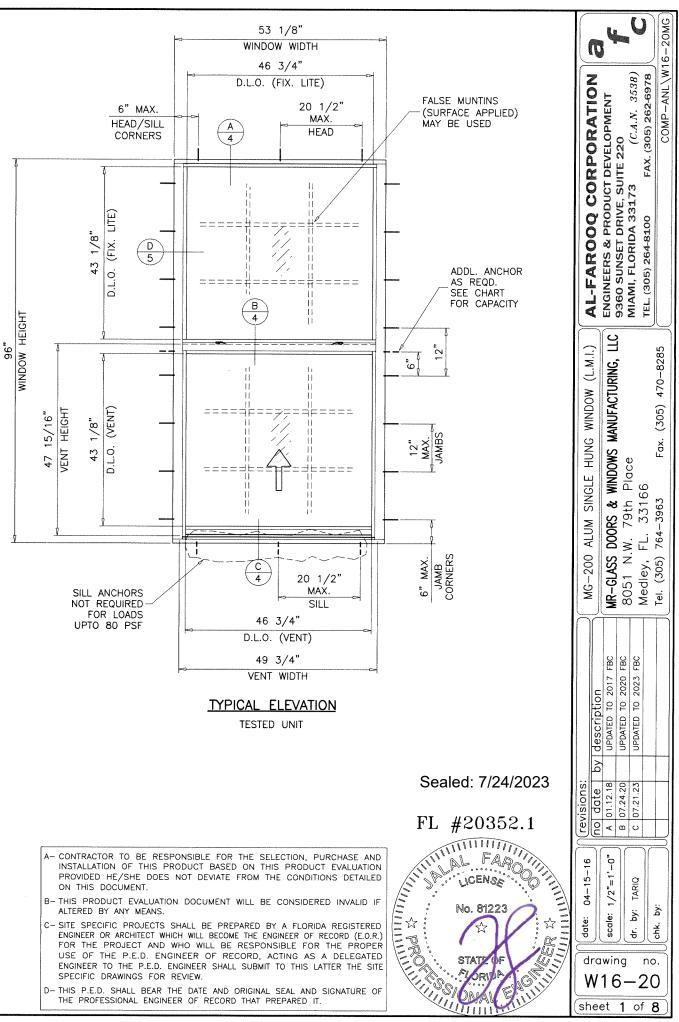
MATERIALS INCLUDING BUT NOT LIMITED TO STEEL/METAL SCREWS, THAT COME INTO CONTACT WITH OTHER DISSIMILAR MATERIALS SHALL MEET THE REQUIREMENTS OF THE 2020/2023 FLORIDA BLDG. CODE & ADOPTED STANDARDS.

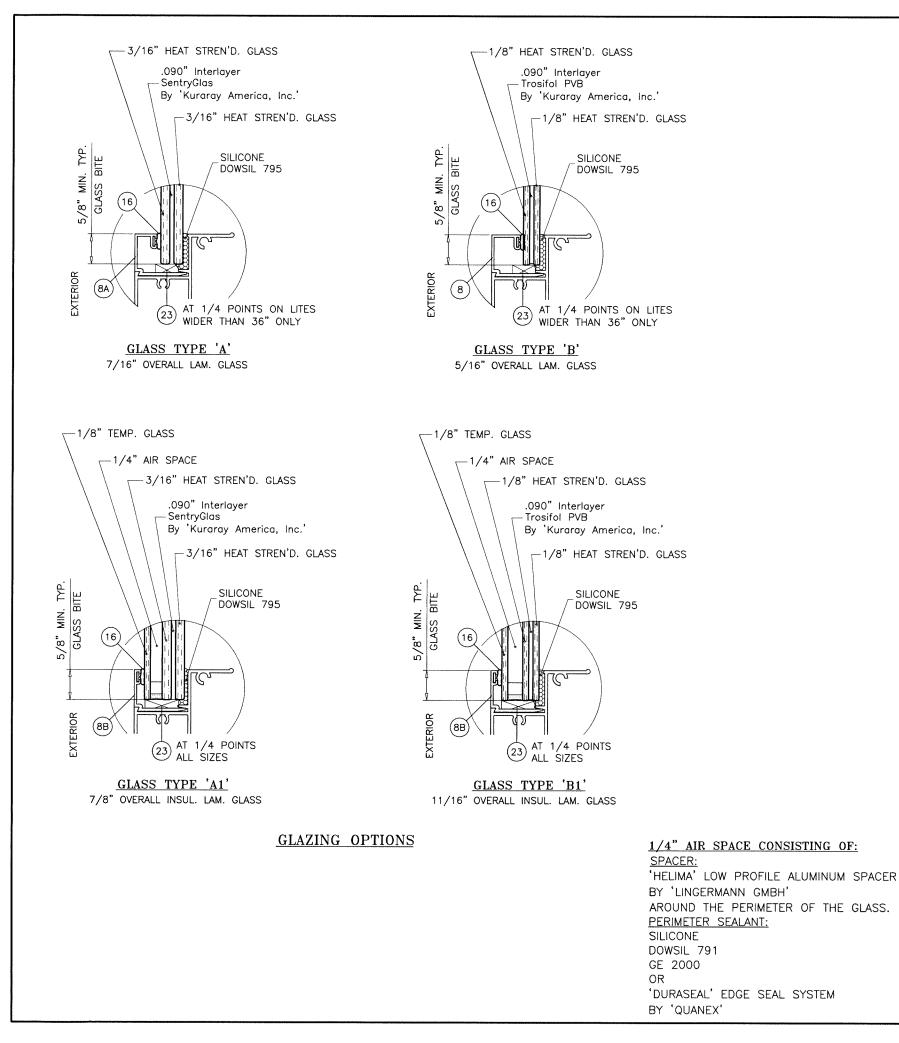
THIS PRODUCT APPROVAL IS GENERIC AND DOES NOT PROVIDE INFORMATION FOR A SITE SPECIFIC PROJECT, i.e. LIFE SAFETY OF THIS PRODUCT, ADEQUACY OF STRUCTURE RECEIVING THIS PRODUCT AND SEALING AROUND OPENING FOR WATER INFILTRATION RESISTANCE ETC.


CONDITIONS NOT SHOWN IN THIS DRAWING ARE TO BE ANALYZED SEPARATELY, AND TO BE REVIEWED BY BUILDING OFFICIAL.

DESIGN LOADS SHOWN ARE BASED ON 'ALLOWABLE STRESS DESIGN (ASD)'.

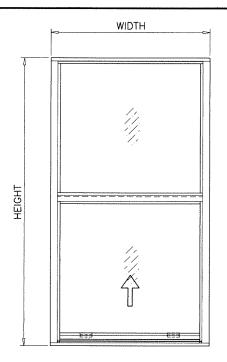
MANUFACTURER'S LABEL SHALL BE LOCATED ON A READILY VISIBLE LOCATION IN ACCORDANCE WITH SECTION 1709.9.3 OF FLORIDA BUILDING CODE. LABELING TO COMPLY WITH SECTION 1709.9.2.







	EQUA	L LITES	S WIND	ows]
	DESIGN	LOAD CA	PACITY -	- PSF		1
· · · · · · · · · · · · · · · · · · ·			TYPES		TYPES	1
FLANGE	E DIMS.		'A1'		'B1'	
WIDTH	HEIGHT	EXT.(+)	1NT.(-)	EXT.(+)	1NT.(-)	1
19-1/8"		80.0	140.0	80.0	80.0	1
26-1/2"		80.0	140.0	80.0	80.0	1
30"	38-3/8"	80.0	140.0	80.0	80.0	1
37"	(4)	80.0	140.0	80.0	80.0	1
48"		80.0	140.0	80.0	80.0	1
53-1/8"		80.0	140.0	80.0	80.0	1
19-1/8"		80.0	140.0	80.0	80.0	1
26-1/2"		80.0	140.0	80.0	80.0	1
30"	50-5/8"	80.0	140.0	80.0	80.0	1
37"		80.0	140.0	80.0	80.0	
48"	(6)	80.0	140.0	80.0	80.0	
40 53-1/8"		80.0	140.0			ł
19-1/8"				80.0	80.0	1
1		80.0	140.0	80.0	80.0	ł
26-1/2"		80.0	140.0	80.0	80.0	1
30"	63"	80.0	140.0	80.0	80.0	1
37"	(6)	80.0	140.0	80.0	80.0	1
48"		80.0	140.0	80.0	80.0	1
53-1/8"		80.0	140.0	80.0	80.0	1
19–1/8"		80.0	140.0	80.0	80.0	1
26-1/2"		80.0	140.0	80.0	80.0	1
30"	74-1/4"	80.0	140.0	80.0	80.0	1
37"	(8)	80.0	140.0	80.0	80.0	
48"		80.0	140.0	80.0	80.0	1
53-1/8"		80.0	129.6	80.0	80.0	1
9-1/8"		80.0	140.0	80.0	80.0	1
26-1/2"		80.0	140.0	80.0	80.0	1
30"	76"	80.0	140.0	80.0	80.0	1
37"	(8)	80.0	140.0	80.0	80.0	۲ ۲
48"	(-)	80.0	140.0	80.0	80.0	AMB
53-1/8"		80.0	128.5	80.0	80.0	PFR
9-1/8"		80.0	140.0	_		
26-1/2"		80.0	140.0			RS S
30"	۳ م	80.0	140.0		-	OF ANCHORS
37"	84" (8)	80.0	140.0	_		X
48"	(8)	80.0	140.0			
48 53-1/8"		80.0		_		Ö
			124.7	_		o v
9-1/8"		80.0	140.0	-		
26-1/2"		80.0	140.0	-	-	ATE
30"	90"	80.0	140.0	-	-	
37"	(8)	80.0	140.0	-		ΪŻ
48"		80.0	140.0	-		Sis Sis
53-1/8"		80.0	123.1	-	-	ΗŸ
9-1/8"		80.0	140.0	-	-	Ē
26-1/2"		80.0	140.0	-		PARENTHESIS INDICATE
30"	96"	80.0	140.0	_	-	
37"	(8)	80.0	140.0	-	-	Z
48"		80.0	140.0	-	-	N
53-1/8"		80.0	122.4	-		ž
53-1/8"	74-1/4"	80.0	140.0	-	-	œ
53-1/8"	76"	80.0	140.0	-	-	웃
53-1/8"	84"	80.0	140.0	-	-	ADDL. ANCHOR
53-1/8"	90"	80.0	140.0	_	_	ئ ا
	-		-			៲ក



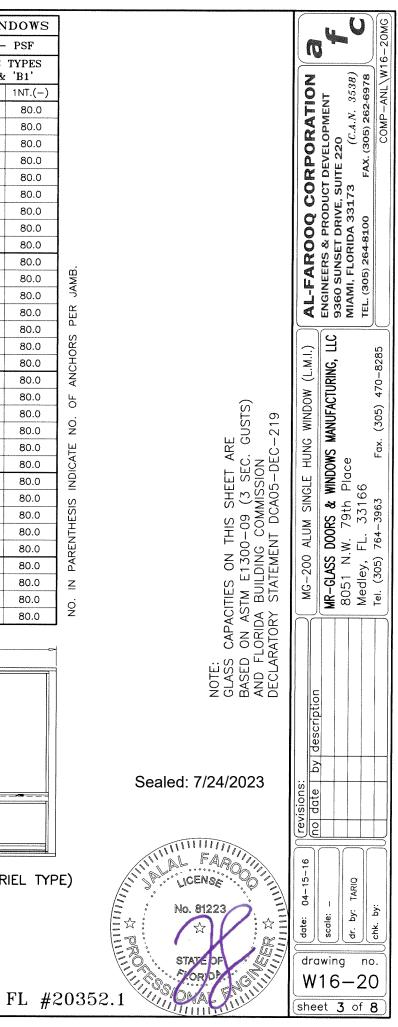
EQUAL LITES

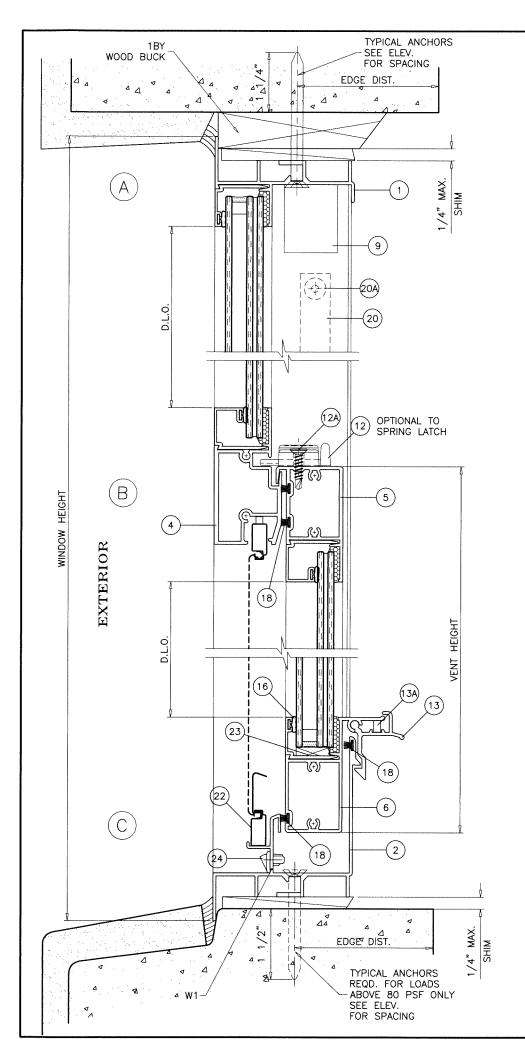
	DESIGN LOAD CAPACITY - PSF				1
	FLANG	E DIMS.	GLASS 'A' &	TYPES 'A1'	
	WIDTH	HEIGHT	EXT.(+)	1NT.(-)]
	19-1/8"		80.0	140.0	
	26-1/2"		80.0	140.0	
	37"		80.0	140.0	
	40"		80.0	140.0]
	43"	63"	80.0	140.0	
	48"	(7)	80.0	140.0]
	50"		80.0	140.0]
	52"		80.0	140.0	1
	53-1/8"		80.0	140.0]
	19-1/8"		80.0	140.0]
	26-1/2"		80.0	140.0	1
	37"		80.0	140.0	1
	40"	74-1/4"	80.0	140.0	1
	43"	(8)	80.0	140.0	1
	48"		80.0	140.0	l .
	50"		80.0	140.0	ΜB
	52"		80.0	140.0	¶ ₹
	19-1/8"		80.0	140.0	ШЧ
	26-1/2"		80.0	140.0	۵.
	37"		80.0	140.0	RS
	40"	76"	80.0	140.0	H
	43"	(8)	80.0	140.0	NA
	48"		80.0	140.0	L.
	50"		80.0	140.0	
	19-1/8"		80.0	140.0	ENTHESIS INDICATE NO. OF ANCHORS PER JAMB
	26-1/2"		80.0	140.0	ш
	37"	84"	80.0	140.0	CA
	40"	(8)	80.0	140.0	Ŋ
	43"		80.0	140.0	=
ľ	19-1/8"		80.0	140.0	Sis
	26-1/2"	90"	80.0	140.0	Ē
	37"	(9)	80.0	140.0	
	40"		80.0	140.0	NO. IN PAR
ľ	19-1/8"		80.0	140.0	z
	26-1/2"	96"	80.0	140.0	-
	37"	(9)	80.0	140.0	ž
	*		WIDTH	C>	
HEIGHT	25 1/4" MIN. VENT HEIGHT				
	↓ <u>↓</u>				
	UN	IEQUAL L	ITES (O	RIEL TY	PE)

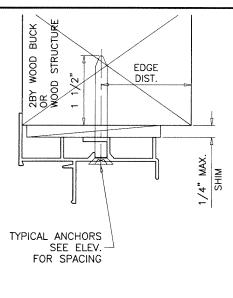
UNEQUAL LITES WINDOWS

	UNEQ	UAL LIT	ES WIN	IDOV
	DESIG	N LOAD CA	PACITY -	PSF
	FLANG	E DIMS.	GLASS 'B' &	
	WIDTH	HEIGHT	EXT.(+)	1NT.(
	19-1/8"		80.0	80.
	26-1/2"		80.0	80.
	30"		80.0	80.
	32"		80.0	80.
	36"	50-5/8"	80.0	80.
	37"	(6)	80.0	80.
	46"		80.0	80.
	48"		80.0	80.
	53-1/8"		80.0	80.
	19-1/8"		80.0	80.
	26-1/2"		80.0	80.
	30"		80.0	80.
	32"	63"	80.0	80.
	36"	(6)	80.0	80.
	37"		80.0	80.
	46"		80.0	80.
	19-1/8"		80.0	80.
	26-1/2"		80.0	80.
	30"	74-1/4"	80.0	80.
	32"	(8)	80.0	80.
	36"		80.0	80.
	37"		80.0	80.
	19-1/8"		80.0	80.
	26-1/2"	701	80.0	80.
	30"	76"	80.0	80.
	32"	(8)	80.0	80.
	36"		80.0	80.
	19-1/8"		80.0	80.
	26-1/2"	84"	80.0	80.
	30"	(8)	80.0	80.
l	32"		80.0	80.
		V	WIDTH	
	۵			
HEIGHT	19 1/4" MIN. VENT HEIGHT			

UNEQUAL LITES (ORIEL TYPE)







WEEPHOLES:

W1 = 1-1/2" X 5/16" WEEPHOLES AT 5-1/2" FROM EACH END

1BY

MAX

4

7

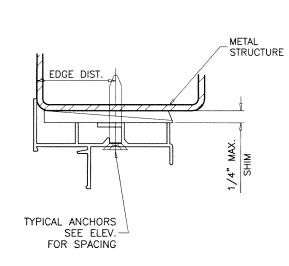
SEE ELEV. FOR SPACING

TYPICAL ANCHORS REQD. FOR LOADS

- ABOVE 80 PSF ONLY

WOOD BUCK

SHIM



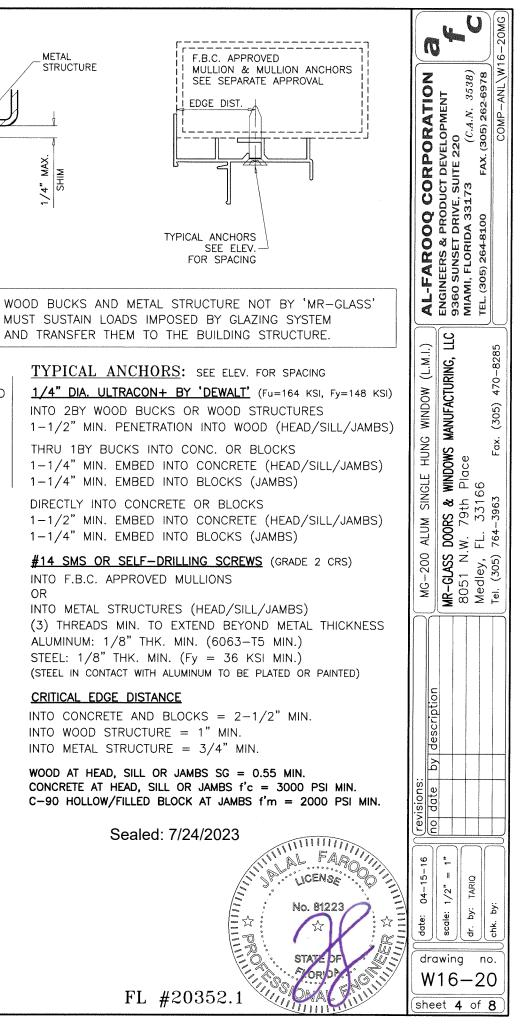
INTO F.B.C. APPROVED MULLIONS OR

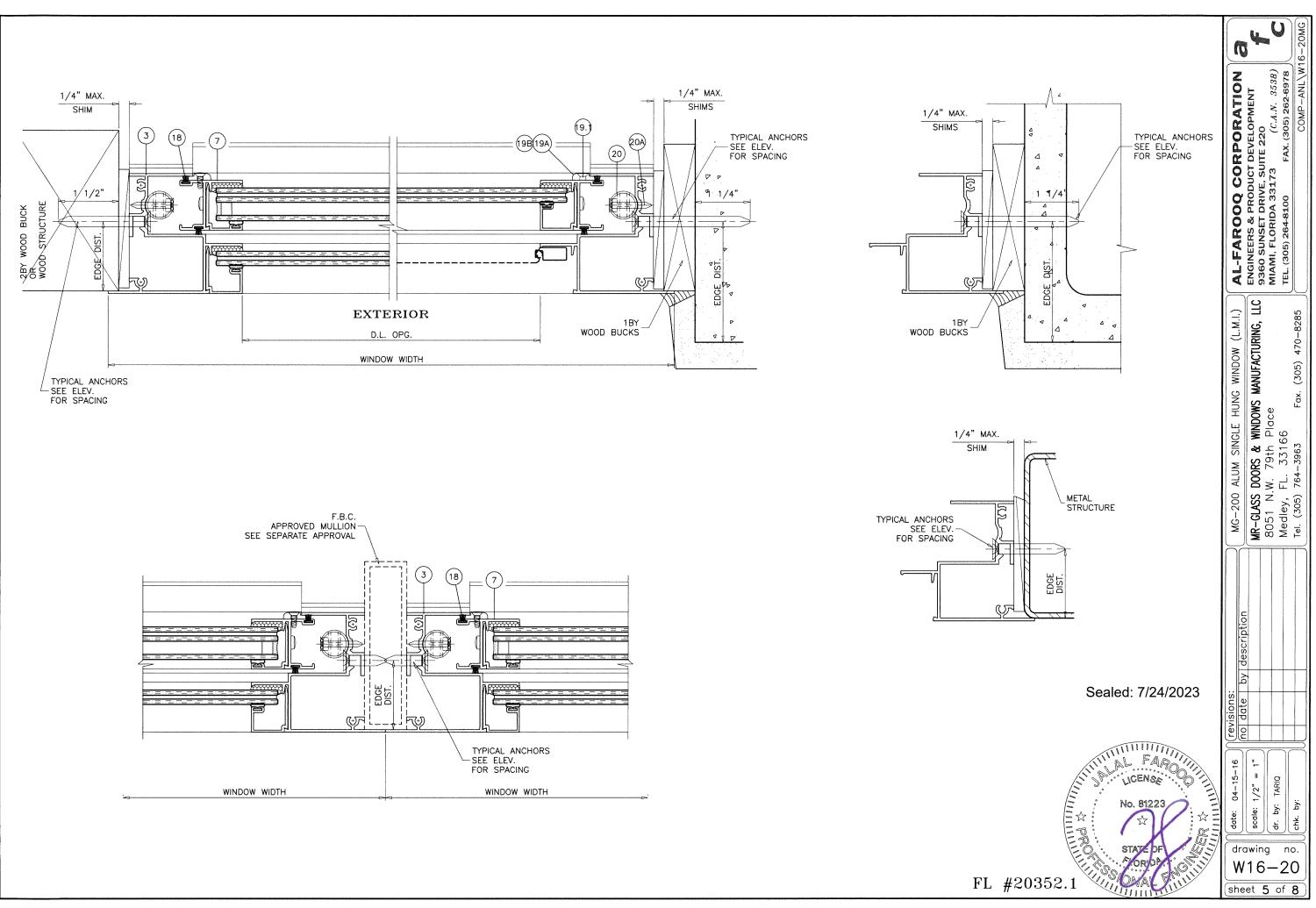
CRITICAL EDGE DISTANCE

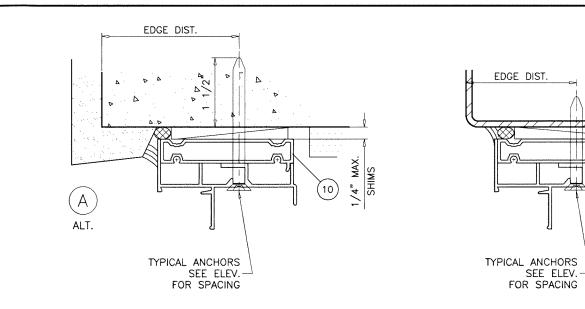
INTO WOOD STRUCTURE = 1" MIN. INTO METAL STRUCTURE = 3/4" MIN.

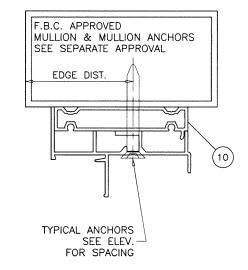
P.D

EDGE DIST.







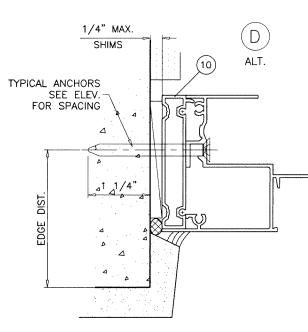


METAL

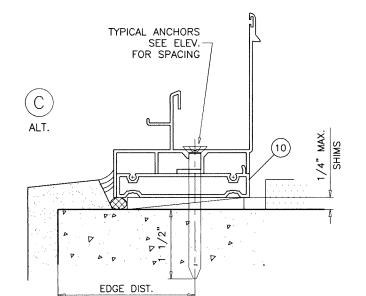
(10)


1/4" MAX. SHIM

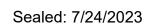
~ A




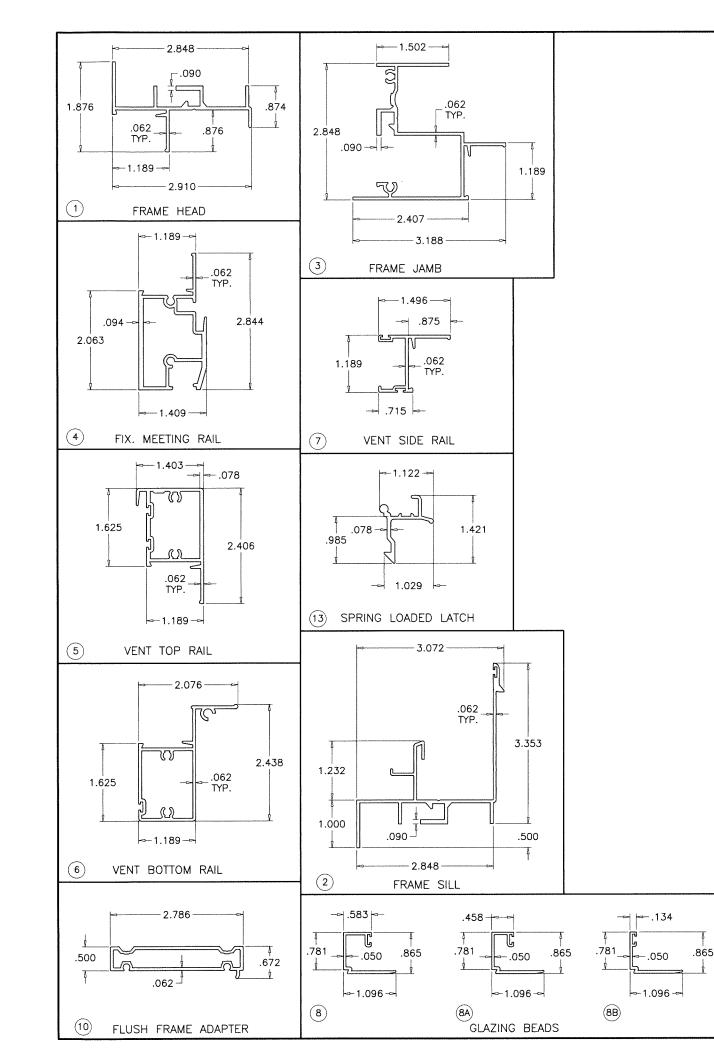
INSTALLATION DETAILS WITH FLUSH FRAME ADAPTER











ITEM #	PART #	REQD.	DESCRIPTION	MATE
1	MG201	1	FRAME HEAD	606
2	MG202	1	FRAME SILL	606
3	MG203	2	FRAME JAMB	606
4	MG204	1	FIXED MTG. RAIL	606
5	MG205	1	VENT TOP RAIL	606
6	MG206	1	VENT BOTTOM RAIL	606
7	MG207	2	VENT SIDE RAIL	606
8	MG208	AS RQD.	GLAZING BEAD (5/16" GLASS)	606
8A	MG209	AS RQD.	GLAZING BEAD (7/16" GLASS)	606
8B	MG210	AS RQD.	GLAZING BEAD (INSUL. LAM. GLASS)	606
9		2/VENT	SASH STOP	606
10	MG212	AS REQD.	FLUSH FRAME ADAPTER	606
11		-		
12	SL203P	2/ VENT	SWEEP LATCH	ZA
12A	#8 X 5/8"	2/ LATCH	LATCH INST. SCREWS	ST.
13	MG211	2/ VENT	SPRING LOADED LATCH	606
13A	_	2/ LATCH	LATCH SPRING	ST.
14	#10 X 1"	AS REQD.	FRAME & VENT ASSEMBLY SCREWS	С
16	E202	AS REQD.	GLAZING BEAD BULB	NEOF
18	W73231NK000B	AS REQD.	SIDE RAIL FIN SEAL W'STRIPPING	
19A	MG221	2/ VENT	VENT BOTTOM GUIDE	CEL
19B	MG222	2/ VENT	VENT TOP GUIDE	CEL
19.1	#6 X 5/8"	1/ GUIDE	SASH GUIDE INST. SCREW	С
20	SL-14A-044	2/VENT	ULTRALIFT SPIRAL BALANCE	
20A	#10 X 1-1/4"	1/ BALANCE	BALANCE INST. SCREW	
22	-	1	5/16" BOX SCREEN	
23		2/ LITE	SETTING BLOCK AT 1/4 POINTS	EF
24	_	2	HI-FLOW WEEPER	

